Journal of Personality and Social Psychology

Achievement Is Not Class-Neutral: Working Together Benefits People From Working-Class Contexts

Andrea G. Dittmann, Nicole M. Stephens, and Sarah S. M. Townsend Online First Publication, May 7, 2020. http://dx.doi.org/10.1037/pspa0000194

CITATION

Dittmann, A. G., Stephens, N. M., & Townsend, S. S. M. (2020, May 7). Achievement Is Not Class-Neutral: Working Together Benefits People From Working-Class Contexts. *Journal of Personality and Social Psychology*. Advance online publication. http://dx.doi.org/10.1037/pspa0000194



© 2020 American Psychological Association ISSN: 0022-3514

http://dx.doi.org/10.1037/pspa0000194

Achievement Is Not Class-Neutral: Working Together Benefits People From Working-Class Contexts

Andrea G. Dittmann and Nicole M. Stephens Northwestern University Sarah S. M. Townsend University of Southern California

Previous research has documented that people from working-class contexts have fewer skills linked to academic success than their middle-class counterparts (e.g., worse problem-solving skills). Challenging this idea, we propose that one reason why people from working-class contexts underperform is because U.S. measures of achievement tend to assess people individually. We theorize that working together on measures of achievement will create a cultural match with the interdependent selves common among people from working-class contexts, therefore improving their sense of fit and performance. We further theorize that effective group processes will serve as a mechanism that helps to explain when and why working together affords these benefits. Four studies utilizing diverse methods support our theorizing. Using archival data on college student grades, Study 1 finds that groups with higher proportions of students from working-class contexts perform better. Utilizing a nationally representative sample of collegiate student-athletes, Study 2 suggests that the benefits of working together for people from working-class contexts are moderated by whether groups engage in effective group processes. Studies 3 and 4 demonstrate that working together (vs. individually) causally improves the fit and performance of people from working-class contexts. Study 4 identifies effective group processes as a mediator: People from working-class (vs. middle-class) contexts more frequently engage in effective group processes, thus improving their performance. Our findings suggest that assessing achievement individually is not class-neutral. Instead, assessing achievement in a way that is congruent with interdependent models of self—as people work together—can help realize the full potential of people from working-class contexts.

Keywords: achievement, culture, effective group processes, inequality, social class

Supplemental materials: http://dx.doi.org/10.1037/pspa0000194.supp

Research on social class inequality has documented social class differences in skills that are linked to academic success in the United States (Cammarota, 2011; Cooper & Denner, 1998). For example, research has provided evidence that people from working-class compared with middle-class contexts have lower intelligence, worse problem-solving skills, and impaired reasoning ability (Bradley & Corwyn, 2002; DeGarmo, Forgatch, & Martinez, 1999; Gottfredson, 2004; Hall, Zhao, & Shafir, 2014). This research has typically assessed people's achievement by requiring

O Andrea G. Dittmann and Nicole M. Stephens, Department of Management and Organizations, Kellogg School of Management, Northwestern University; Sarah S. M. Townsend, Department of Management and Organizations, Marshall School of Business, University of Southern California.

We thank members of the CDI Lab Group, Hannah Birnbaum, Lydia Emery, Eli Finkel, and Jon Jachimowicz for their helpful comments on earlier versions of this article, and Liz Quinn and Brittany Torrez for their assistance with compiling data. This work was supported in part by Templeton World Charity Foundation Grant TWCF0212.

Correspondence concerning this article should be addressed to Andrea G. Dittmann, Department of Management and Organizations, Kellogg School of Management, Northwestern University, 2211 Campus Drive, Room 5130, Evanston, IL 60208. E-mail: a-dittmann@kellogg.northwestern.edu

them to *work individually*: to complete an individual task on one's own or achieve an individual goal (see Mackintosh, 2011; Plaut & Markus, 2005 for related arguments). This research often assumes that assessing people as they work individually is the best and right way to measure people's achievement (e.g., academic coursework or problem-solving tasks; Croizet & Claire, 1998; Gutiérrez, 2008; Plaut & Markus, 2005).

Here, for the first time, we propose that assessing people's achievement as they work individually does not represent a neutral, class-general strategy. To be effective when working individually requires behaviors such as working on one's own, being self-directed, and displaying autonomy (Duckworth, Grant, Loew, Oettingen, & Gollwitzer, 2011; Pintrich & De Groot, 1990; Turner, Chandler, & Heffer, 2009). These are the types of behaviors that are associated with independent models of self—that is, understanding the self as separate from others and social contexts (Fryberg, Troop-Gordon, et al., 2013; Fryberg & Markus, 2007; Goudeau & Croizet, 2017; Greenfield, 1997). Importantly, independent models of self are less common in working-class contexts,

¹ We use the term *working-class contexts* to refer to contexts in which people do not have 4-year college degrees. In contrast, we use the term *middle-class contexts* to refer to contexts in which people have at least a 4-year college degree.

compared with middle-class contexts. Interdependent models of self are instead more common—that is, understanding the self as connected to others and social contexts (Markus & Conner, 2013; Markus & Kitayama, 2010; Stephens, Markus, & Phillips, 2014; Stephens, Markus, & Townsend, 2007). Assessing achievement individually, therefore, is misaligned with the interdependent models of self common in working-class contexts.

Alternatively, achievement can also be assessed as people work together to achieve a collective outcome. By the term working together, we mean coordinating with other people to complete a collective task or achieve a shared goal. Effectively working together requires behaviors such as synchronizing individual activities, integrating each other's inputs, and agreeing upon joint strategies (Hildreth & Anderson, 2016; McGrath, 1984; Straus, 1999). According to this definition, people could work together to identify a collective solution on a problem-solving task, or pass the ball back and forth between players to score points in a basketball game.² These are the types of behaviors that are associated with interdependent models of self (e.g., Brienza & Grossmann, 2017; Bjornsdottir & Rule, 2017; Dietze & Knowles, 2016; Kraus & Keltner, 2009). Assessing achievement as people work together, therefore, is well aligned with the interdependent models of self common in working-class contexts.

In this research, we focus on how working together (vs. individually) shapes the experience and performance of people from working-class contexts. We start from the idea that people from working-class contexts do not lack the skills required to perform well on measures of achievement-metrics that institutions use to assess people's performance (e.g., course assignments and exams, sports performance, or a problem-solving task). Instead, we suggest that one critical reason they do not perform up to their potential on some key measures of achievement in the United States is because these measures tend to assess people as they work individually. If these measures instead were to assess people as they work together, we theorize that people from working-class contexts will perform better, and also feel a greater sense of ease and comfort. As in previous research, we use the term sense of fit to refer to this subjective experience of ease and comfort (see Stephens, Brannon, Markus, & Nelson, 2015; Stephens, Fryberg, Markus, Johnson, & Covarrubias, 2012).

Below we outline the logic underlying our central prediction: that working together (vs. individually) will improve the fit and performance of people from working-class contexts. We first provide an overview of research supporting the idea that institutions in Western independent cultural contexts more often assess people's achievement as they work individually, compared with institutions in interdependent contexts. To reveal cultural variation in measures of achievement, we then outline research documenting how, in interdependent (vs. independent) cultural contexts, it is relatively more common to assess the achievement of people as they work together. Second, drawing from prior research and theorizing on cultural mismatch (Stephens, Fryberg, et al., 2012; Stephens, Townsend, & Dittmann, 2019), we describe our theory that working together (vs. individually) will improve the fit and performance of people from working-class contexts. We also describe why we do not anticipate that working together will benefit people from middle-class contexts. Finally, we outline why we expect that engaging in effective

group processes will serve as a behavioral mechanism that can help to explain when and why working together will benefit people from working-class contexts.

Cultural Differences in Measures of Achievement

Cultural models of self can shape the norms that guide people's behavior and the types of institutions that people build. By *cultural* models of self, we mean culture-specific understandings of how to think, feel, and act as a person in the world (Cross & Madson, 1997; Markus & Kitayama, 2010). Research conducted in a variety of cultural contexts has identified two common models of self: independent and interdependent (Markus & Kitayama, 2010). Independent models of self assume that a normatively appropriate person should take charge and influence others and the social context, express one's own personal needs and interests, and be different and separate from others (Cross & Madson, 1997; Markus & Conner, 2013; Stephens et al., 2007). In contrast, interdependent models of self assume that the normatively appropriate person should adjust to others and the social context, connect to others and be socially responsive, and be similar to others and part of a group (Cross & Madson, 1997; Markus & Conner, 2013; Stephens et al., 2007). Although these two models are widely available across contexts and not mutually exclusive, one model tends to be more elaborated and enacted than the other.

A large body of research has documented how, in different cultural contexts, the gateway institutions of higher education and professional workplaces tend to prioritize different cultural models of self. These gateway institutions serve as key access points to important life outcomes (e.g., valuable educational and job opportunities; Ridgeway & Fisk, 2012; Stephens, Markus, et al., 2014). Research has revealed that institutions in Western cultural contexts, including the United States, tend to prioritize independent models of self as the cultural ideal. In contrast, institutions in East Asian and South American cultural contexts more often prioritize interdependent models of self (Fryberg, Covarrubias, & Burack, 2013; Fryberg & Markus, 2007; Garcia & Tor, 2007; Groysberg, 2010; Lewis, 1995; Li, 2003, 2005; Markus & Conner, 2013; Perlow & Weeks, 2002; Shook, 2010; Stephens, Fryberg, et al., 2012; Stephens, Markus, et al., 2014; Tobin, Wu, & Davidson, 1991). Importantly for the current research, institutions frequently assess people's achievement in a way that reflects these broad cultural ideals of independence versus interdependence.

Institutions in independent (vs. interdependent) cultural contexts are more likely to assess achievement as people work individually. For example, in the case of education, studies of U.S. elementary school classrooms provide evidence that most teachers' behaviors emphasize individual achievement and working individually (e.g., giving individual assignments or calling on individual students to answer questions; Boykin, Lilja, & Tyler, 2004). Further, U.S.

² Across the four studies presented here, we look both at the effects of working together in dyads and in larger groups. Although we recognize that there are important differences between dyadic and group-level processes (Levine & Moreland, 2012), our key theoretical prediction is that working together should benefit people from working-class contexts. This theorizing is the same regardless of whether people are working together in two-person dyads or in larger groups. One strength of the current investigation, therefore, is that we test the robustness of our hypotheses across both dyads and larger groups.

teachers rate students who display independent behaviors as higher achieving than those who display more interdependent behaviors (Tyler, Boykin, & Walton, 2006). Reflecting these differences in teacher expectations, U.S. kindergartners more often describe a high-achieving peer in terms of individual achievement, compared with Chinese kindergartners, who tend to focus more on social factors (Li & Wang, 2004). Similarly, in the context of professional workplaces, many U.S. organizations encourage employees to set aside collaborative, relational concerns and instead focus on individual performance and efficiency (Sanchez-Burks, 2005). Moreover, elite U.S. firms more often emphasize individual achievement and specialized expertise rather than group-level achievement (Groysberg, 2010), and use these individual-focused metrics to determine important outcomes such as hiring, rewards, and promotions (DeNisi & Pritchard, 2006; Galanter & Palay, 1991; Lam & Schaubroeck, 1999).

Achievement in interdependent (vs. independent) cultural contexts is more often assessed as people work together, reflecting an interdependent cultural ideal. For example, Japanese schools often assess students' achievement based on how well their small work group performs on collective assignments (Cave, 2004; Holloway, 1988). Similarly, when solving a puzzle with their children, Guatemalan Mayan mothers typically engage in collaborative problem solving that emphasizes working together to identify a collective solution to the problem (Chavajay & Rogoff, 2002). Furthermore, Japanese companies like Toyota encourage employees to prioritize collective performance by distributing bonuses to individuals based on team-level performance (Allen, Takeda, White, & Helms, 2004; Liker & Morgan, 2006). In sum, in independent cultural contexts, institutions often assume that people's achievement should be assessed as they work individually (Markus & Kitayama, 2010; Stephens, Markus, et al., 2014), while in interdependent cultural contexts, assessing achievement as people work together is relatively more common.

How Working Together (vs. Individually) Improves the Fit and Performance of People From Working-Class Contexts

Whether institutions' practices for assessing achievement will benefit people from working-class contexts depends on the cultural models of self that they bring with them to these institutions. Importantly for the current research, social class is one important source of variation in these cultural models of self. Interdependent models are more common in working-class compared with middleclass contexts (Markus & Conner, 2013). Reflecting these interdependent models, people from working-class contexts more often display behaviors that are part of working together, such as being socially responsive (Bjornsdottir & Rule, 2017; Dietze & Knowles, 2016; Kraus & Keltner, 2009), adjusting to the requirements of the situation (Stephens, Hamedani, Markus, Bergsieker, & Eloul, 2009), and integrating different perspectives in interpersonal situations (Brienza & Grossmann, 2017). Therefore, assessing achievement as people work together (vs. individually) should create a cultural match with the interdependent models of self common among people from working-class contexts.

Accordingly, we theorize that working together (vs. individually) will improve the fit and performance of people from working-class contexts. Previous studies on cultural mismatch support our

theorizing (Stephens, Fryberg, et al., 2012; Stephens, Townsend, Markus, & Phillips, 2012). These previous studies suggest that a cultural match (vs. mismatch) can improve the experience and performance of people from working-class contexts. Specifically, framing the college culture as interdependent (a cultural match; e.g., "be part of a community") led students from working-class contexts to have a more positive experience and perform significantly better on an individual academic task than framing the college culture as independent (a cultural mismatch; e.g., "pave your own path").

On the other hand, independent models of self are more common in middle-class compared with working-class contexts (Markus & Conner, 2013). Reflecting these independent models, people from middle-class contexts more often display the behaviors that are part of working individually, such as engaging in actions to benefit the individual self (Côté, 2011; Dubois, Rucker, & Galinsky, 2015; Piff, Kraus, Côté, Cheng, & Keltner, 2010), influencing the social context according to personal preferences (Stephens et al., 2009; see also Calarco, 2014; Jack, 2016), and being self-directed and autonomous (Grossmann & Varnum, 2011; Kohn & Schooler, 1983).3 Although independent models of self are more likely to guide the behavior of people from middle-class contexts, previous research on cultural mismatch suggests that a cultural match versus mismatch is less likely to affect them. Specifically, framing the college culture as independent versus interdependent led college students from middle-class contexts to have comparably positive experiences and perform similarly on an individual academic task (Stephens, Fryberg, et al., 2012; Stephens, Townsend, et al., 2012). A cultural match versus mismatch may affect them less because people from middle-class contexts are higher in status, less likely to be underrepresented in gateway institutions like higher education and white-collar: workplaces, and tend to feel more at ease in these institutions (Johnson, Richeson, & Finkel, 2011; Ostrove & Long, 2007; Phillips, Stephens, Townsend, & Goudeau, 2020; Redford & Hoyer, 2017; Rivera, 2016). Accordingly, we theorize that working individually vs. together will have less of an effect on the experiences and outcomes of people from middle-class contexts (cf. Stephens, Fryberg, et al., 2012; Stephens, Townsend, et al., 2012).

The Role of Effective Group Processes

We theorize that one important behavioral mechanism that explains when and why working together will benefit people from working-class contexts is engagement in effective group processes. *Effective group processes*, a term used by groups and teams scholars, refers to the types of behaviors that produce better group performance (Hackman & Katz, 2010; Hackman & Morris, 1975). These behaviors include focusing more on the task (Hildreth & Anderson, 2016; Karau & Kelly, 1992), sharing more information (Hildreth & Anderson, 2016; Stasser, 1999), and taking more turns

³ The primary goal of this research is to show that assessing achievement as people work together (vs. individually) benefits people from working-class contexts. To show that working together benefits people from working-class contexts in particular, and not people in general, this investigation includes people from middle-class contexts as a reference or comparison group. As such, we focus our theorizing on people from working-class contexts, not people from middle-class contexts. We return to this point in the General Discussion.

in conversation (Davis, 1982; Engel, Woolley, Jing, Chabris, & Malone, 2014; Levinson, 2016). Importantly, the effectiveness of these types of group processes hinges on the behavior of all of the individuals who are part of the group. Stated differently, if some individuals within the group are not engaging in effective group processes, they can undermine the entire group's performance. We therefore expect that although working together will benefit people from working-class contexts, these benefits will be moderated by whether they are working with others who are also engaging in effective group processes.

We propose that social class is one key factor that will shape people's tendency to engage in effective group processes. Specifically, we propose that people from working-class contexts, who tend to display more interdependent behaviors (Bjornsdottir & Rule, 2017; Dietze & Knowles, 2016; Stephens, Fryberg, et al., 2012; Stephens et al., 2009), will more often engage in effective group processes when working together. We theorize that they will do so because many of the behaviors that comprise effective group processes (e.g., turn taking, information sharing) can be characterized as interdependent. For example, for group members to share information effectively, they must first attend to each other and solicit each other's opinions. They then must coordinate to take the disparate information from each individual and integrate it into the best collective solution. We therefore expect that more often engaging in these effective group processes when working together will mediate the relationship between social class and benefits in terms of both fit and performance.

The Current Research

In the current research, we test our proposed theory that working together (vs. individually) will improve the fit and performance of people from working-class contexts.⁴ In testing this theory, we extend social-psychological theory on cultural mismatch by actually assessing people as they work together. Previous cultural mismatch studies have framed the culture as interdependent but still assessed people working individually. In other words, whereas prior research has only signaled that the cultural norm of interdependence is valued, in the current studies people actually work together, thereby putting the norm of interdependence into practice.

We test our theory in a series of four studies utilizing diverse methods, including both archival data and in-person and online experiments that measure actual performance. We investigate two key hypotheses:

- 1. Working together (vs. individually) will improve the fit and performance of people from working-class contexts, but not people from middle-class contexts.
- Engaging in effective group processes will serve as a behavioral mechanism that helps to explain when and why working together will afford benefits to people from working-class contexts. Specifically:
 - a. The benefits of working together for people from working-class contexts will be moderated by whether they are working with other people from workingclass contexts (i.e., who are more likely to engage in effective group processes).

 More frequently engaging in effective group processes when working together will mediate the relationship between social class and performance benefits.

To provide initial evidence consistent with Hypothesis 1, we first examine the relationship between working individually versus together and an important academic outcome: students' grades in a college course. To do so, we compare students' performance on individual assignments to their performance on collective assignments. Next, in Study 2 we extend our findings to a new domain, and test Hypothesis 2a: that the benefits of working together (i.e., increased sense of fit) for people from working-class contexts will be moderated by whether they are in groups with other people from working-class contexts (i.e., who are more likely to engage in effective group processes). To do so, we utilize data from a nationally representative sample of collegiate student-athletes who were surveyed about their college sports team experiences. In two experiments (one online and one in the lab), we next examine whether working together (vs. individually) causally improves the fit and performance of people from working-class contexts. In Study 3, we assign online participants to work either individually or together in social-class-matched dyads on the same achievement task. We then assess their individual subjective experience while completing the task (e.g., sense of fit with the task), and their dyadic performance on the task. Using similar methods and the same achievement task as Study 3, Study 4 seeks to replicate and extend the results of Study 3 to people interacting in-person in the lab. In Study 4, we also code dyads' actual behaviors as they interact to complete the achievement task. Coding these behaviors enables us to directly test Hypothesis 2b: that engaging in effective group processes when working together will mediate the relationship between social class and performance benefits. Materials and data that we have permission to share (i.e., Studies 3 and 4) are linked (Study 3: https://osf.io/7gsnf/; and Study 4: https://osf.io/ 34byn/).

Measuring the Social Class of Adults and College Students

Following previous research, we use educational attainment as our measure of social class (Snibbe & Markus, 2005; Stephens et al., 2007). In studies with college students as participants, we use parental educational attainment to categorize students' previous social class contexts. Specifically, we categorize students as from *middle-class* contexts when at least one of their parents has completed a 4-year college degree and as from *working-class* contexts when neither parent has completed a 4-year college degree (Stephens, Fryberg, et al., 2012; Stephens, Hamedani, & Destin, 2014; Stephens, Townsend, et al., 2012).

In studies with participants who are adults beyond college age, we assess people's social class contexts based on their own current level of personal educational attainment (Carey & Markus, 2020;

⁴ When focusing on fit, we look primarily at individual outcomes because we seek to illuminate how working together shapes the individual psychological experiences of people from different social class contexts. When focusing on performance, we look mostly at collective outcomes because our definition of working together focuses on collective performance and achievement.

Markus, Ryff, Curhan, & Palmersheim, 2004; Ryff, Singer, & Palmersheim, 2004; Snibbe & Markus, 2005; Stephens et al., 2007). We categorize adults as from *middle-class* contexts when they personally have attained at least a 4-year college degree and as from *working-class* contexts when they have completed less than a 4-year college degree.

Study 1: Archival Analysis of College Student Course Grades

Study 1 provides an initial test of Hypothesis 1: that assessing achievement as people *work together* (vs. *individually*) will improve the performance of people from working-class contexts. It also offers an initial opportunity to test Hypothesis 2a: that the benefits of working together for people from working-class contexts will be moderated by whether they are working with a high proportion of other people from working-class contexts (i.e., who are more likely to engage in effective group processes). We did so in a preregistered archival analysis of the academic performance of college students who completed assignments when they were *working individually* and *together*. In doing so, we sought to provide the first evidence that the way achievement is measured is one key factor associated with the performance of people from working-class contexts.

Method

Participants. We obtained access to three semesters of course grades from an introductory undergraduate organizational behavior class from a selective West Coast university. The course grades were linked to demographic information that was collected in a separate prescreen survey to be eligible for studies. We had access to their grades on all assignments in the course, as well as key demographic variables (e.g., gender, racial-ethnic minority status, year in school, etc.). The total sample consisted of 1,832 students. Of these participants, 1,577 provided the necessary information (i.e., their parents' levels of education) to determine their social class background.

We utilized parental educational attainment as a proxy for participants' prior social class contexts (Covarrubias, Gallimore, & Okagaki, 2018; Covarrubias, Valle, Laiduc, & Azmitia, 2018; Ostrove & Long, 2007; Stephens, Fryberg, et al., 2012; Stephens, Townsend, et al., 2012). We did so because educational attainment (vs. occupation or income) is most closely linked with the types of cultural experiences and outcomes that are central to the research questions we examine.⁵ For example, attaining a 4-year college degree shapes the types of behaviors and psychological tendencies that are associated with independent models of self (Fryberg & Markus, 2007; Greenfield, 1997; Kim, 2002; Li, 2003; Stephens, Markus, et al., 2014). Following previous research, we categorized students as from working-class contexts (17%) if neither parent had attained a 4-year degree. In contrast, we categorized students as from middle-class contexts (83%) if at least one parent had attained a 4-year degree (Stephens, Fryberg, et al., 2012; Stephens, Hamedani, & Destin, 2014; Stephens, Townsend, et al., 2012).

About half of students identified as female (46%) and students also varied in their year in school (41% first years, 25% sophomores, 25% juniors, and 9% seniors). We did not have access to students' specific racial identification but did have access to a binary White/non-White variable (48% White).

As a part of this course, students were assigned to work together as groups of six to eight students. This yielded data from 275 groups.⁶ A post hoc sensitivity analysis indicated that the remaining sample size for individual analyses (N = 1,577) provided us with 80% power to detect a small effect of d = 0.15. The sample size for group analyses (N = 275) provided us with 80% power to detect a small effect of d = 0.06.

Procedure. We preregistered our data analysis plan on OSF (https://osf.io/k7ubq).

Measures.

Individual performance. We computed a score that represents students' performance on the course assignments on which they worked individually (58% to 67% of the overall course grade, M = 82%, SD = 7%). To ensure that this score captured the actual course value of each individual assignment, we weighted the scores according to weights in the syllabus. The individual components of the grade comprised class participation, homework assignments, and midterm and final exams.

Group performance. We computed a score that represents students' performance on the course assignments that they completed while working together (33% to 42% of the overall course grade, M=89%, SD=3%). To ensure that this score captured the actual course value of each group assignment, we weighted the scores according to weights outlined in the syllabus. The working together components of the grade comprised group homework assignments, a final group project, and peer evaluations. Peer evaluations consisted of ratings of a student by their other group members on 20 different dimensions that assessed their contributions to group assignments, including how engaged they were in completing group assignments and the extent to which they were effective group members (e.g., quality of contribution, degree of effort, and cooperation; see the online supplemental materials for a full list of dimensions).

Importantly, the group assignments (i.e., group homework assignments, final group project, and peer evaluations) and individual assignments were similar in content and therefore likely required similar skills to be completed. For example, the group homework assignments were brief essays, which were exactly the same as the individual homework assignments, except that they were completed in groups. Similarly, the group final project was a written report, and there was also a written essay component in the individual exams.

⁵ Importantly, though, we acknowledge that educational attainment is one indicator of social class among other possible measures. As such, we report all of our key analyses using other common indicators of social class (i.e., subjective social class and income), as well as analyses using educational attainment as a linear predictor, in the online supplemental materials. These results showed generally similar patterns, but not all reached significance (e.g., in Study 2).

⁶ We also conducted robustness analyses utilizing the subset of groups that had complete information to determine each group member's social class background (N = 125 groups). We also conducted a separate analysis where we imputed missing data for those groups where only one member did not report the information necessary to determine their social class background (N = 54 groups). Following recommendations for handling missing categorical data (e.g., Cheema, 2014), we used mode substitution to impute the unknown background information with the modal social class background (i.e., middle-class). Results using only groups with complete social class data or imputed data are equivalent (see the online supplemental materials).

Social class composition of group. We created two distinct group-level variables (i.e., Level 2) that enabled us to test the effect of a group's social class composition on group performance. One variable represented the proportion of students from working-class contexts in a given group (M=18% students from working-class contexts, SD=16%). The second variable represented the number of students from working-class contexts in a given group (M=1 student from working-class contexts, SD=1 student). The range was zero to four students from working-class contexts. Specifically, 35% of groups had zero students from working-class contexts; 20% had two students from working-class contexts; 6% had three students from working-class contexts (percentages add to more than 100% because of rounding).

Analyses and Results

Hypothesis 1. We tested Hypothesis 1 that working together (vs. individually) will lead people from working-class contexts to perform better via two analyses.⁷

Individual performance. First, we analyzed students' performance on the individual portion of the course grade. To do so, we regressed students' individual course performance on social class. This analysis enabled us to test whether students from workingclass (vs. middle-class) contexts perform less well on individual measures of achievement, replicating previous research (Pascarella, Pierson, Wolniak, & Terenzini, 2004). In support of this previous research, social class was significantly negatively associated with performance on individual assignments, $\beta = -0.10$, t(1,575) = -4.00, p < .001, 95% CI [-.15, -.05]. Students from working-class contexts (M = 80.3%) performed significantly worse than students from middle-class contexts (M = 82.1%) on assignments where they worked individually (see Table 1, left panel). This is consistent with our theorizing that people from working-class (vs. middle-class) contexts perform less well when achievement is assessed as people work individually.

Group performance with proportion of students from workingclass contexts. Second, we conducted a separate analysis of aggregate group level data because the group component of the final grade was at the level of the group and reflected group-level performance. We regressed group course performance on social class composition of the group (grand-mean centered). This analysis provided an initial test of whether working together is associated with improved performance for groups with more people from working-class contexts than those with fewer. In support of this theorizing, social class composition of the group was significantly positively associated with performance on group assignments, $\beta = 0.15$, t(273) = 2.52, p = .01, 95% CI [.03, .27]. Consistent with the idea that working together affords benefits to students from working-class contexts, we found that a higher proportion of working-class students working together in a group was associated with significantly better performance on group assignments (see Table 1, right panel). To further illuminate the relationship between social class composition and group performance, we examined the effect of social class composition on groups with low and high proportions of students from workingclass contexts (i.e., ± 1 SD). Groups with a low proportion of students from working-class contexts (-1 SD; i.e., 2% students from working-class contexts) correspond to an 87.6% group performance score. In contrast, groups with a high proportion of students from working-class contexts (+1 *SD*; i.e., 34% students from working-class contexts) correspond to an 88.6% group performance score.

Hypothesis 2a. We next tested Hypothesis 2a that the benefits of working together for people from working-class contexts will be moderated by whether they are working with a high proportion of other people from working-class contexts (i.e., who are more likely to engage in effective group processes) via two analyses.

Group performance with number of students from workingclass contexts. We next analyzed the group performance data using the categorical predictor of social class composition. Specifically, we compared groups with zero, one, and two or more students from working-class contexts. We constructed these categories for two reasons. First, looking at these effects provides a clear test of our theorizing that the benefits of working together for students from working-class contexts would only emerge when there was at least one other group member who was likely engaging in effective group processes (i.e., at least one other student from a working-class context). Second, these categories reflect the statistical power we had to detect differences: most groups in the data (i.e., 93%) had zero, one, or two students from working-class contexts, so we were likely not powered to detect effects in groups with more than two students from working-class contexts separately. Results are equivalent whether including or excluding the small percentage (7%) of groups with three or more students from working-class contexts, but for the sake of retaining as much data as possible, we include all data (see the online supplemental materials for analyses excluding groups with three or more students from working-class contexts).

Group performance differed significantly as a function of the social class composition of the group, F(2, 272) = 4.87, p = .008, $\eta^2 = .04$. In support of Hypothesis 2a, groups with two or more working-class students performed significantly better on group assignments (M = 89.6%, SD = 3%) than groups with a solo working-class member (M = 88.3%, SD = 3%), $M_{\rm diff} = 1.3\%$, p = .008, and groups with zero students from working-class contexts (88.2%, SD = 3%), $M_{\rm diff} = 1.4\%$, p = .005. Groups with zero students from working-class contexts did not perform significantly differently on group assignments than groups with a solo working-class member, $M_{\rm diff} = 0\%$, p = .84. This suggests that the performance benefits of having students from working-class contexts in a group only emerged in groups where there were at least two students from working-class contexts.

We next conducted a planned contrast (Rosenthal & Rosnow, 1991) to examine whether participants in groups with two or more working-class students (+2) performed significantly better than did participants in groups with zero students from working-class contexts (-1) or groups with a solo working-class member (-1). The results revealed that groups with two or more students from working-class contexts performed significantly better on group assignments (M = 89.6%, SD = 3%) than groups with zero (88.2%, SD = 3%) or a solo working-class member (M = 88.3%,

⁷ Although we do not include covariates in the results presented here, results are equivalent when controlling for gender and race (see the online supplemental materials).

Table 1

Effect of Individual Social Class on Individual Performance and Group Social Class Composition on Group Performance in Study 1

Individual performance	β	t	95% CI of β	Group performance	β	t	95% CI of β
Social class	10***	-4.00	[15,05]	Social class composition	.15*	2.52	[.03, .27]

^{*} p < .05. *** p < .001.

SD = 3%), t(273) = 3.12, p = .002. This provides initial evidence consistent with our theorizing about the role of effective group processes: although working together is associated with positive outcomes for people from working-class contexts, this association only emerges when they are working with (at least one) other person who is also engaging in effective group processes (i.e., at least one other person from a working-class context).

Repeated measures. Finally, we conducted a repeated measures analysis to better compare individual versus group performance by both students' individual social class and the social class composition of their groups. Given that performance differed significantly based on assignment type overall in the data, F(1,1575) = 1642.75, p < .001, $\eta^2 = .51$, we first standardized individual and group performance to facilitate comparison across the two different types of assignments. 8 We then entered standardized individual and group course performance as our two dependent measures. For our predictor variable, we created an indicator variable that categorized students by both their individual social class context (i.e., middle-class vs. working-class) and their group's social class composition (i.e., in all middle-class group vs. in group with 1 working-class student vs. in group with >1 working-class student). This enabled us to directly compare the two types of course performance while simultaneously taking into account students' individual social class contexts and the social class composition of the group in which they completed the group portions of their grade.

We first examined performance differences between the two assignment types (i.e., group vs. individual assignments). Individual versus group performance differed significantly by students' individual social class and social class composition of their groups, F(4,1571) = 11.69, p < .001, $\eta^2 = .029$ (see Figure 1 and Tables 2 and 3). Middle-class students in all middle-class groups performed significantly worse on group versus individual assignments, F(1, 1571) =14.61, p < .001, $\eta^2 = .009$. Neither middle-class nor working-class students in groups with a solo working-class member performed significantly differently on group versus individual assignments (middle-class: F[1, 1571] = 2.52, p = .112, $\eta^2 = .002$; workingclass, F[1, 1571] = 0.37, p = .544, $\eta^2 = 0$). Both middle-class and working-class students in groups with more than one workingclass student performed significantly better on group versus individual assignments (middle-class: F[1, 1571] = 10.49, p = .001, $\eta^2 = .007$; working-class: F[1, 1571] = 18.76, p < .001, $\eta^2 = .007$.012). Importantly, and in further support of Hypothesis 2a, the magnitude of the performance increase was significantly larger for working-class (vs. middle-class) students (working-class M_{diff} = 0.38 vs. middle-class $M_{\rm diff} = 0.22$). This first set of comparisons provides support for Hypothesis 2a because it reveals that the greatest performance benefit was associated with being a student from working-class contexts in groups with more than one working-class student (i.e., groups with multiple people who were likely engaging in effective group processes).

We next looked at performance differences within assignment type. Individual course performance differed significantly by students' individual social class and social class composition of their groups, F(4, 1571) = 5.13, p < .001, $\eta^2 = .013$ (see Table 2). Supporting Hypothesis 1, on individual assignments, workingclass (vs. middle-class) students performed worse, regardless of the social class composition of their group. Group course performance also differed significantly by students' individual social class and social class composition of their groups, F(4, 1571) =6.77, p < .001, $\eta^2 = .017$ (see Table 3). Also consistent with Hypothesis 1, working-class students in groups with more than one working-class member performed better on group assignments than working-class students who were the solo working-class member in their group. This set of comparisons provides further evidence that students from working-class contexts performed better on group assignments when they were in a group with at least one other student from a working-class context, compared with when they were the solo working-class member in their group.

Discussion

Focusing on course grades, a real-world outcome with important downstream consequences, Study 1 provided initial evidence consistent with our first hypothesis. Specifically, we found that students from working-class contexts receive lower grades when their achievement is assessed according to a common U.S. practice: as they work individually. In contrast, when instead assessing groups of people's achievement as they work together, we found that groups with more students from working-class contexts earn higher grades on group assignments than those with fewer. Second, we find initial evidence consistent with Hypothesis 2a. When directly comparing group with individual performance, we find that working together (vs. individually) is associated with a significantly greater improvement in performance for students from working-class (vs. middle-class) contexts—but only when they are in groups with at least one other student from a working-class context. This finding is consistent with our theorizing that, for working together to afford benefits to people from working-class contexts, they must be in groups with other people who are engaging in effective group processes. Furthermore, these findings support our claim that people from working-class contexts do not simply lack the skills required to perform well on measures of achievement. Indeed, if students from working-class contexts were simply less skilled than their more advantaged counterparts from middle-class contexts, one would expect groups with more students from working-class contexts to perform worse than those

⁸ Results are largely equivalent when using unstandardized variables (see the online supplemental materials).

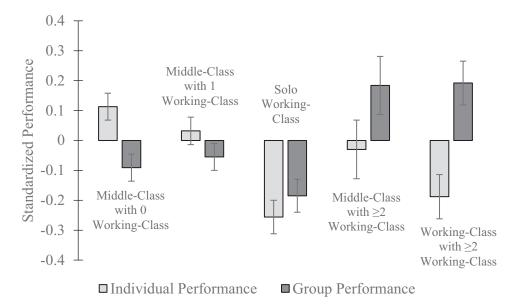


Figure 1. Standardized individual versus group assignment performance for individuals from different social contexts in groups of varying social class composition in Study 1.

with fewer (see the online supplemental materials for an analysis testing this proposition).

Together these results provide initial evidence that the way achievement is assessed may contribute to social class differences in performance. However, there is an alternative explanation in this study that we sought to rule out in Study 2. It could have been the case that having a greater number of people from workingclass contexts in a group was associated with improved group performance because groups with more students from workingclass contexts had greater social class diversity than those with fewer. According to the information/decision-making perspective on group diversity, greater social class diversity may have had a positive effect on group performance because these groups may have comprised people with a broader set of skills, abilities, and/or perspectives (e.g., Bantel & Jackson, 1989; van Knippenberg, De Dreu, & Homan, 2004). Some previous research in this tradition has shown that groups with greater levels of diversity perform better than those that are less diverse, though findings are generally mixed (see van Knippenberg & Schippers, 2007 for a review).

Study 1 also had a limitation that Study 2 enables us to address. Although we assumed that groups were required to *work together* on the group assignments, we were not able to distinguish between whether these groups actually worked together according to our definition, or if they divided up parts of the task and worked on it separately. With the data in Study 2—an archival study with a nationwide sample of college sports teams—we were able to address this limitation and the alternative explanation.

Study 2: Archival Analysis of College Student-Athletes

In Study 2 we had three primary goals. First, we sought to rule out the alternative explanation and limitation described above. Second, we sought to extend our prior findings to a new domain: sports teams. Specifically, we utilized survey data from a nation-wide representative sample of U.S. collegiate student-athletes who participated in a survey about their athletic experiences. Third, we conducted a more direct test of Hypothesis 2a about our hypothesized behavioral mechanism—effective group processes—using

Table 2 Standardized Individual Performance in Study 1 by Individual Social Class and Social Class Composition of the Group

Individual Social Class \times Group Social Class Composition	Individual performance M (SD)	95% CI
Students from middle-class contexts In groups with zero students from working-class contexts In groups with one student from a working-class context In groups with two or more students from working-class contexts	0.11 _a (0.98) 0.03 _{ab} (0.93) -0.03 _b (1.04)	[0.03, 0.20] [-0.06, 0.12] [-0.14, 0.04]
Students from working-class contexts In groups with one student from a working-class context In groups with two or more students from working-class contexts	$-0.26_{c} (0.99) -0.19_{bc} (1.09)$	[-0.45, -0.06] [-0.33, -0.04]

Note. Means that have different subscripts differ based on post hoc tests of adjusted means (p < .05).

Table 3
Standardized Group Performance in Study 1 by Individual Social Class and Social Class
Composition of the Group

Individual Social Class × Group Social Class Composition	Group performance $M(SD)$	95% CI
Students from middle-class contexts In groups with zero students from working-class contexts In groups with one student from a working-class context In groups with two or more students from working-class contexts	$-0.09_{a}(0.93) -0.05_{a}(1.04) 0.18_{b}(0.99)$	[-0.18, 0.00] [-0.14, 0.04] [0.08, 0.29]
Students from working-class contexts In groups with one student from a working-class context In groups with two or more students from working-class contexts	$-0.19_{a} (1.03) 0.19_{b} (1.03)$	[-0.38, 0.01] [0.05, 0.34]

Note. Means that have different subscripts differ based on post hoc tests of adjusted means (p < .05).

moderation (cf. Spencer, Zanna, & Fong, 2005). To do so, we looked at two factors that we theorize will shape the degree to which working together will afford benefits to people from working-class contexts: (a) whether effective group processes are required to perform well when working together, and (b) the proportion of people who are likely engaging in effective group processes when working together. We reason that working together should be most likely to afford benefits to people from working-class contexts when people are (a) working together in groups that require effective group processes to perform well, and (b) in groups with a high proportion of people from working-class contexts (i.e., who are more likely to engage in these effective group processes).

These sports data were particularly well-suited to test the role of effective group processes via moderation because all people were part of a team, but the teams varied both in (a) whether they require people to work individually or together, and (b) their social class composition. For example, in the case of working individually teams (e.g., golf, swimming, or cross-country running), individual athletes act on their own to play the sport effectively. On the other hand, in the case of working together teams (e.g., basketball, soccer, or football), athletes must coordinate with others to play the sport effectively. By examining the conditions under which working together provides benefits to people from working-class contexts, we are able to provide evidence of our behavioral mechanism (i.e., effective group processes) via moderation.

Finally, in this study, we focused on athletes' experience with the team, rather than their performance, because we did not have access to performance variables. However, our theory would predict similar effects for performance.

Method

Participants. We obtained access to the National Collegiate Athletic Association's (NCAA) 2005–2006 Growth, Opportunity, Aspirations, and Learning of Students in College (GOALS) survey, the most recent survey data available (Paskus, 2006). The NCAA is the organization that oversees all college athletics teams. The GOALS survey assessed a variety of topics related to the student-athlete experience, including attitudinal measures about their college sports experiences. We had access to survey responses regarding their experience participating in the sport, as well as key individual and sport-level demographic variables (e.g., gender, racial-ethnic minority status, year in school, sport, NCAA

Division, etc.). This survey included data from 19,786 National Collegiate Athletic Association (NCAA) student-athletes. Of these participants, 17,317 provided the information needed to determine their social class background (i.e., parental educational attainment). Of these participants, 17,008 provided responses to our key dependent measure, subjective experience. As in Study 1, we used parental educational attainment as a proxy for social class. We categorized 38% of these students as from working-class contexts (i.e., neither parent had attained a 4-year degree) and 62% from middle-class contexts (i.e., at least one parent had attained a 4-year degree). Nearly half of the sample (43%) identified as female, and students also varied in their year in school (32% first years, 26% sophomores, 25% juniors, and 16% seniors). We also had access to a binary White/non-White variable (24% non-White). A post hoc sensitivity analysis indicated that the remaining sample size (N =17,008) provided us with 99% power to detect a small effect of d = 0.10.

Procedure. The sampling plan for the GOALS study was designed so that a representative sample of the NCAA member institutions that sponsor a given sport would be asked to survey their student-athletes in that sport. Of the 1,026 member institutions that were asked to participate in the survey, responses were collected from 620 institutions (60% response rate). More information on the specific sampling plan can be found on the study's homepage at: http://www.icpsr.umich.edu/icpsrweb/NCAA/studies/35031.

Measures. See the online supplemental materials for a full list of items to which we had access for this and subsequent studies.

Team type. Participants indicated which sport they were currently playing. We coded sports using a binary variable that specified whether the athletes had to *work individually* versus *together* to succeed at the sport. Specifically, sports were coded as *working individually* if players' performance and sport outcomes were based on individuals' performance (working individually sports = gymnastics, golf, swimming, tennis, track & field, wrestling). In contrast, sports were coded as *working together* if players' performance and sport outcomes were based on their efforts to coordinate and perform collectively with other players. For example, gymnastics was coded as *working individually* because each gymnast completes events individually and then team scores are determined based on the sum of individual performances. Conversely, basketball was coded as *working together* because the players must pass the ball back and forth to score points and have

a chance to win the game. Of the 15 different sports included in the data, nine (60%) were coded as *working together* (basketball, baseball, field hockey, football, ice hockey, lacrosse, soccer, softball, volleyball).⁹

Social class composition of team. We created a Level 2 variable that represented the percentage of students from working-class contexts on a given team (M=40% students from working-class contexts, SD=20%, range =0-100%). Specifically, 28% of teams had less than 20% students from working-class contexts; 30% of teams had 20% to 40% students from working-class contexts; 26% of teams had 41% to 60% students from working-class contexts; 9% had 61% to 80% students from working-class contexts; and 7% had 81% to 100% students from working-class contexts.

Subjective experience with team. We identified four items that could serve as a proxy for students' subjective experience with their team ($\alpha=.82$). Following prior research (Stephens, Fryberg, et al., 2012), we included items if they captured students' subjective sense that they derived positive benefits from their sports team experience. Items were rated on a scale from 1 (very negative) to 7 (very positive). Two example items were: "Rate the potential for achieving your athletic goals" and "Rate the support of your college coaches in meeting your athletic goals" (see the online supplemental materials for a full list of items).

Analyses. Given the nested structure of our data (i.e., athletes nested in teams), we conducted multilevel analyses using the MIXED command in SPSS. Study hypotheses were tested with a two-level model (ICC = .14). All analyses were conducted using maximum likelihood estimation. Individuals (Level 1) were nested within teams (Level 2). All continuous Level 2 predictors were grand-mean centered. Binary categorical predictors were contrast coded (i.e., -1 vs. 1). Specifically, we tested the effect of team type (working individually vs. working together), social class composition of the team (proportion of students from workingclass contexts), and individual social class (from working-class vs. middle-class context) on individual subjective experience with the team. In our model, we included all main effects, two-way interactions, and the three-way interaction between team type, social class composition of the team, and individual social class. We then conducted simple slopes analysis to reveal when working together is most likely to afford benefits to people from working-class contexts.

Results

There was a main effect of team type, but no other significant main effects nor two-way interactions emerged. However, in support of our predictions that both team type and social class composition of the team would moderate the effect of individual social class on subjective experience with the team, these effects were qualified by a significant three-way interaction between team type, social class composition of the team, and individual social class, b = 0.19, t(17.006) = 3.37, p = .001 (see Table 4).

Using Hierarchical Linear Modeling (HLM; Preacher, Curran, & Bauer, 2006), we obtained the simple slopes of social class composition for this three-way interaction. We first looked at the simple slopes for students from working-class contexts by team type. For students from working-class contexts on *working together* teams, the simple slope of social class composition was

positive and marginally significant, b=0.18, z=1.75, p=.079 (see Figure 2; right panel, solid line). In contrast, for students from working-class contexts on *working individually* teams, the simple slope of social class composition was negative and nonsignificant, b=-0.18, z=1.03, p=.30 (see Figure 2; left panel, solid line). This suggests that a greater proportion of students from working-class contexts on a team is only associated with (marginally) greater subjective experience for students from working-class contexts on *working together* teams.

Next, we looked at the simple slopes for students from middle-class contexts by team type. For students from middle-class contexts on *working together* teams, the simple slope of social class composition was negative and nonsignificant, b=-0.10, z=-1.01, p=.31 (see Figure 2; right panel, dotted line). In contrast, for students from middle-class contexts on *working individually* teams, the simple slope of social class composition was positive and significant, b=0.30, z=2.14, p=.032 (see Figure 2; left panel, dotted line). This suggests that having a greater proportion of students from working-class contexts on a team is only associated with greater subjective experience for students from middle-class contexts on *working individually* teams.

Discussion

In Study 2 we extended our prior findings to a new domain—a nationally representative sample of college student-athletes. Specifically, in this study we find that the effect of social class composition for students from working-class contexts varies by team type: Being on a team with a high proportion of other students from working-class contexts is only associated with a more positive experience for students from working-class contexts when they are on *working together* teams, not *working individually* teams

Study 2 also helped us address an alternative explanation that was not addressed by Study 1: that the social class composition of the group (i.e., having more people from working-class contexts) was associated with benefits due to these groups having greater social class diversity. In Study 2, we are able to rule out this concern by showing that having more students from working-class contexts is not uniformly beneficial for all members of all teams, as would be predicted by the social class diversity hypothesis (van Knippenberg et al., 2004). Indeed, in contrast to positive effects of social class diversity, Study 2 documents a benefit of greater social class homophily (i.e., a higher proportion of students from working-class contexts on a team) for students from working-class contexts—but only on teams where people work together, not on teams where people work individually. We also unexpectedly found that, for students from middle-class contexts, the benefits of having a higher proportion of students from working-class con-

¹⁰ Although we do not include covariates in the results presented here, results are equivalent when controlling for gender, race, and racial composition of the team (see the online supplemental materials).

⁹ To confirm the validity of this coding scheme, we recruited a separate sample of MTurk raters (N = 102) who rated each of the sports on a scale from 1 = working individually to 7 = working together. Supporting the validity of our coding, sports classified as working individually were rated significantly lower on this scale (M = 2.34, SD = 1.27) than sports classified as working together (M = 5.75, SD = 1.31), $M_{\rm diff} = 3.41$, $SD_{\rm diff} = 2.03$, t(101) = 16.97, p < .001, 95% CI [3.01, 3.81].

Table 4
Multilevel Regression Analysis Predicting Subjective Experience With Team in Study 2

Fixed effect Social class		В	SE B	t	p	95% CI
		0.01	0.01	0.78	.43	[-0.01, 0.03]
Sport type		-0.08***	0.02	-4.63	<.001	[-0.12, -0.05]
Social Class × Sport Type		0.01	0.01	0.88	.38	[-0.01, 0.03]
Social Class Composition		0.05	0.07	0.72	.48	[-0.09, 0.20]
Sport Type × Social Class Composition		-0.01	0.07	-0.13	.90	[-0.16, 0.14]
Social Class × Social Class Composition		-0.05	0.06	-0.90	.37	[-0.16, 0.06]
Social Class × Sport Type × Social Class Composition		0.19**	0.06	3.37	.001	[0.08, 0.30]
Level $1 n = 17,008$	_					
Level $2 n = 1,403$						
Random effect	В	SE B	Wald Z	p		95% CI
Between groups	0.17	0.01	15.41		<.001	[0.15, 0.19]
Residual	0.99	0.01	88.66		<.001	[0.97, 1.01]

^{**} p < .01. *** p < .001.

texts are specific to teams where people *work individually*. Although we did not predict this result, it further supports the idea that greater social class diversity does not uniformly benefit all members of all teams.

Study 2 also addressed a limitation of Study 1: We were able to distinguish between whether groups actually worked together according to our definition. In so doing, we we were also able to provide a test of Hypothesis 2a: the role of effective group processes via moderation. We used working together (vs. individually) teams as an indicator that effective group processes are required, and social class composition as an indicator of the frequency with which groups engage in effective group processes. Utilizing these indicators, we find that, to obtain benefits from working together, people from working-class contexts must be on working together teams (i.e., where effective group processes are required), and must work together with a high proportion of people from working-class contexts (i.e., who we theorize more frequently engage in these effective group processes).

Despite addressing several issues in this study, there are at least two open questions that we answer in the next two studies. First, both Studies 1 and 2 were correlational and did not enable us to determine whether working together (vs. individually) causally improves the fit and performance of people from working-class contexts, but not people from middle-class contexts. To address this issue, we next conducted two experiments in which participants from different social class contexts were assigned to work together versus individually on a problem-solving task. Second, the groups who were working together in both Studies 1 and 2 naturally varied in their social class composition (i.e., they were mostly mixed social class groups), so we were not able to directly compare the performance and behaviors of working-class to middle-class groups. To address this issue, in the experiments we assigned people to social-class-matched groups.

Study 3: Online Experiment

By randomly assigning participants to either *work individually* or *together* on a problem-solving task, Study 3 sought to provide causal evidence to support Hypothesis 1. Furthermore, in contrast to Studies 1 and 2 in which the social class composition of groups naturally

varied, Study 3 held constant the social class composition of the groups of people who were assigned to *work together*. Creating social class–matched groups enabled us to more directly test our hypothesis that *working together* (vs. *individually*) will improve the fit and performance of people from working-class contexts, but not people from middle-class contexts.

Method

Participants. We computed our sample size a priori to have 80% power to detect a small effect similar to the average of those obtained in Study 1 (d=0.28). As such, we sought to obtain a sample size of approximately 400 participants. We recruited 403 U.S. adults (i.e., beyond college age) to complete an online experiment via Amazon's MTurk in exchange for \$3 and obtained complete data from 352 participants. Among the remaining pool of viable participants, we excluded 12 participants for failing attention checks embedded in the individual survey. To minimize participant exclusions, we only excluded the individuals who failed the attention checks in the individual survey, rather than both members of a dyad (i.e., when they worked together). We also excluded 23 individuals for whom we did not have information to accurately assign them to a social class group.

We were therefore left with a final sample of $N=319~(M_{\rm age}=36.12,~SD_{\rm age}=10.69,~45\%$ female, 15% underrepresented racial minorities). Given that the participants in this study were adults beyond college age, following previous research, we used participants' own current level of personal educational attainment to assess people's social class contexts (Carey & Markus, 2020; Markus et al., 2004; Ryff et al., 2004; Snibbe & Markus, 2005; Stephens et al., 2007). Accordingly, we categorized 53% of these participants as from working-class contexts (i.e., personally had attained less than a 4-year degree) and 47% as from middle-class contexts (i.e., personally had attained at least a 4-year degree). A post hoc sensitivity analysis indicated that the remaining sample

¹¹ Some people assigned to the *working together* condition were not successfully matched with a partner through the ChatPlat software (n = 51). As was the case in previous research (Huang et al., 2017), this was a technical problem due to the ChatPlat software.



Figure 2. Effect of team social class composition on individual subjective experience with team by individual social class and team type in Study 2. $^+$ p < .10. * p < .05.

size provided us with 80% power to detect a small effect of d = 0.31.

Procedure. Participants were randomly assigned to work on a problem-solving task in one of two conditions: *working individually* or *working together*. Participants in the *working together* condition were paired with a partner using ChatPlat software and worked together on the task (Brooks & Schweitzer, 2011). ChatPlat is an application that allows participants to be paired with a partner with whom they can chat via instant messages in an online chat room. This methodology has been used in prior research that has asked people to work together (e.g., Brooks & Schweitzer, 2011; Huang, Yeomans, Brooks, Minson, & Gino, 2017).

Upon entering the experiment, participants completed an initial questionnaire that included our measure of social class (i.e., personal educational attainment) embedded in a series of distractor demographic items (e.g., age, gender, race/ethnicity). For those assigned to the *working together* condition, participants' response to the educational attainment item was used to pair them with a social class-matched partner. If participants indicated that they had less than a 4-year college degree, they were matched with someone who also had less than a 4-year college degree, they were matched with someone who also had at least a 4-year college degree.

We matched partners based on social class for two reasons. First, based on our theorizing and the results of Studies 1 and 2, we reasoned that we were most likely to obtain performance benefits if we paired people from working-class contexts with a partner who was also likely to be skilled at *working together* (i.e., another working-class person). Second, matching people on social class was necessary to be able to isolate the effect of social class on performance when *working together*. In other words, if people were in cross-class groups, we could not determine whether the working-class or middle-class group member was responsible for the group's performance.

After being assigned to condition, participants had 12 min to complete a problem-solving task on their own (*working individually* condition) or with a partner (*working together* condition). Participants then completed an online survey assessing individual sense of fit with the task and subjective perceptions of their performance. Individuals in the *working together* condition also

completed a partner evaluation questionnaire. All participants then answered additional demographics questions and were debriefed, paid, and thanked for their participation.

We used the Lost at Sea task (Nemiroff & Pasmore, 2001) as the problem-solving task in this study. This task asks participants to imagine that they are stranded at sea with a list of 15 items to aid them in their survival. They are asked to rank the items in order of importance for their survival. We chose the Lost at Sea task because it has been used to compare the performance of people working individually versus together in previous research on problem solving (e.g., Esser, 1998; Kappes, Oettingen, & Pak, 2012). It also has two additional benefits. First, when participants are working together on the task, the task requires that participants coordinate to discuss the options and choose a joint ranking. For example, ranking the mirror as the most important object means that no other item can be ranked as the most important. Because the ranking of each item depends on each of the other rankings, it is not a task that group members can divide up to work on separately. Second, the task has a clear scoring system to objectively assess task performance.

Measures.

Performance. Following the standard scoring procedure, we calculated a performance score on the Lost at Sea task by computing how much participants deviated from the correct ranking order (i.e., a deviation score). For example, the correct answer for the mirror was to rank it as most important (i.e., ranking of 1). Therefore, if participants ranked the mirror as least important (i.e., ranking of 15), they received a score of 14 on the mirror because their ranking deviated from the correct ranking by 14. The total deviations across all 15 items were summed to form the overall score. Scores were then subtracted from a constant so that higher scores represent better performance.

To be able to compare task performance across the two conditions, we employed a *yoking procedure* following prior research comparing individual to group performance (Gould, 2001; Hill, 1982; Laughlin & McGlynn, 1986; Littlepage, Robison, & Reddington, 1997). Specifically, for participants in the *working individually* condition, we yoked participants together by both (a) social class and (b) start time of the experiment to simulate the most likely pairing they would have been part of had they been randomly assigned to the *working together*

condition. Then, we took the average of these two individual participants' scores to yield our yoked deviation score (M=46.54, SD=13.39). As such, when describing performance results below, we will refer to participants in the *working together* condition as dyads, and participants in the *working individually* condition as yoked participants.

Subjective experience with the task. We originally intended to measure two distinct constructs: individuals' sense of fit with the task, and individuals' sense of how well they performed on the task (i.e., subjective performance). Drawing on previous research (Stephens, Fryberg, et al., 2012), the two items designed to measure sense of fit were: "How comfortable did you feel while working on the task?" and "How natural did it feel to work on the task?" (1 =Not at all, 7 = Very). We created three items meant to measure subjective performance. The items were: "How well do you think you did on the task?" $(1 = Not \ at \ all, 7 = Very \ much)$; "To what extent did you feel you were able to perform up to your potential on the task?" $(1 = Not \ at \ all, 7 = Very \ much)$; and "How well did you think you performed relative to other participants in the study?" (1 = *Bottom 10*%, 10 = 91-100%). However, given that these two constructs were conceptually related (i.e., both assessed participants' experience with the task), we conducted a factor analysis to determine whether all of the items tapped into a single overarching construct of participants' subjective experience with the task. The factor analysis revealed that all five items loaded onto a single factor accounting for 67% of the total variance. Due to the results of the factor analysis, we standardized and combined these items to form an index of subjective experience with the task (α =

Control variables. We also included two control variables in all analyses: a two-item measure of how seriously participants took the task (i.e., "How seriously did you take the task?" and "How careful were you on the task?"; 1 = not at all, 7 = very much; r[1,[317] = .63, p < .001) and one item assessing task familiarity ("How familiar were you with the task?"; 1 = not at all, 7 = verymuch). We reasoned that differences in how seriously participants took the task and participants' familiarity with the task could shape people's experiences with and performance on the task (Goodman & Leyden, 1991). 12 In support of this reasoning, both familiarity, r(317) = 0.18, p = .001, and seriousness, r(317) = 0.28, p < .001, were significantly correlated with subjective experience. Neither familiarity, r(317) = -0.09, p = .12, nor seriousness, r(317) =-0.01, p = .87 was significantly correlated with performance. We include both control variables in all analyses for consistency, but results are largely equivalent when not including these control variables (see the online supplemental materials).

Results

Performance. We obtained a marginally significant Task Condition (working together vs. individually) \times Social Class (working-class vs. middle-class) interaction, F(1, 313) = 3.69, p = .056, $\eta^2 = .012$ (see Figure 3). Decomposing the interaction, we first compared performance within social class groups. Supporting Hypothesis 1, among participants from working-class contexts, dyads in the working together task condition performed significantly better (M = 48.19, SE = 1.61) than yoked participants in the working individually task condition (M = 42.61, SE = 1.31),

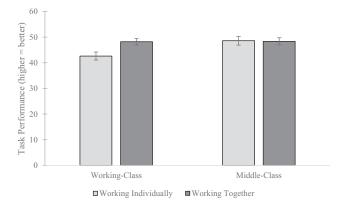


Figure 3. Mean task performance by social class and task condition in Study 3 (error bars represent ± 1 SE).

F(1, 313) = 7.19, p = .008, $\eta^2 = .022$. In contrast, among participants from middle-class contexts, dyads in the *working together* task condition did not differ in their performance (M = 48.34, SE = 1.69) from yoked participants in the *working individually* task condition (M = 48.58, SE = 1.40), F(1, 313) = 0.01, p = .91, $\eta^2 = 0$. This finding is consistent with our theorizing that working individually versus together would have less of an effect on people from middle-class contexts.

Next, we compared performance across task conditions. In the working individually task condition, yoked participants from working-class contexts performed significantly worse (M=42.61, SE=1.31) than yoked participants from middle-class contexts (M=48.58, SE=1.40), F(1,313)=9.60, p=.002, $\eta^2=.03$. In contrast, in the working together task condition, dyads from working-class contexts (M=48.19, SE=1.61) performed just as well as dyads from middle-class contexts (M=48.34, SE=1.69), F(1,313)=0.004, p=.95, $\eta^2=0$ (see Figure 3).

Subjective experience with the task. Similar to the pattern of results for performance, we obtained a significant Task Condition (working together vs. individually) × Social Class (working-class vs. middle-class) interaction, F(1, 313) = 7.57, p = .006, $\eta^2 =$.024 (see Figure 4). We first decomposed the interaction to compare the simple effects within social class groups. Among individuals from working-class contexts, though in the predicted direction, those in the working together task condition did not report a significantly better experience with the task (M = 0.07, SE = 0.09) than those in the working individually task condition (M = -0.12, SE = 0.08), F(1, 313) = 2.43, p = .12, $\eta^2 = .008$. In contrast, among individuals from middle-class contexts, those in the working together task condition reported a significantly worse experience with the task (M = -0.12, SE = 0.10) than those in the working individually task condition (M = 0.17, SE = 0.08), F(1,313) = 5.38, p = .02, $\eta^2 = .017$.¹³

¹² Results in this study and Study 4 are largely equivalent when controlling for gender and race (see the online supplemental materials).

¹³ Importantly, people did not differ in their task engagement, F(1, 313) = 2.01, p = .16, $\eta^2 = .006$, nor in their time spent on the task, F(1, 313) = 0.59, p = .44, $\eta^2 = .002$, as a function of social class. This suggests that the social class performance differences were unlikely to be explained by simple differences in motivation. See the online supplemental materials for details of these analyses.

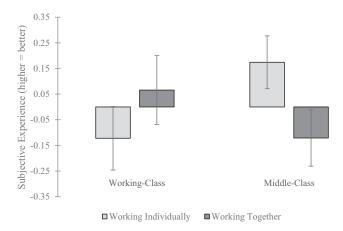


Figure 4. Mean standardized subjective experience with task by social class and task condition in Study 3 (error bars represent ± 1 SE).

Next, we compared subjective experience across task conditions. In the *working individually* task condition, individuals from working-class contexts reported a significantly worse experience with the task (M=-0.12, SE=0.08) than individuals from middle-class contexts (M=0.17, SE=0.08), F(1,313)=7.03, p=.008, $\eta^2=.022$ (see Figure 4). In contrast, in the *working together* task condition, individuals from working-class contexts (M=0.07, SE=0.09) had a similarly positive experience with the task as individuals from middle-class contexts (M=-0.12, SE=0.10), F(1,313)=1.91, P=.17, $\eta^2=.006$.

Discussion

In this experiment, by assigning people to social-class-matched groups, we were able to provide causal evidence that largely supported Hypothesis 1: working together (vs. individually) improves the performance of people from working-class contexts, but not people from middle-class contexts. Importantly, although in the predicted direction, we did not find a significant benefit of working together on the sense of fit of people from working-class contexts. As such, in Study 4 we had two goals. First, we sought to replicate the results of Study 3 and determine whether we could find full support of Hypothesis 1 (i.e., benefits in terms of both fit and performance). Second, although Study 2 provided an initial test of Hypothesis 2a about the moderating role of effective group processes, we have not yet been able to test Hypothesis 2b about the mediating role of effective group processes. In Study 4, we capture our hypothesized behavioral mechanism via mediation: testing whether engaging in effective group processes will mediate the relationship between social class and performance benefits when working together.

To do so, we conducted the same experiment with a sample of current college students from different social class contexts interacting in-person in the lab. We then coded videotapes of the interactions of people *working together* for a number of effective group processes (e.g., turn-taking, information sharing, etc.; Davis, 1982; Engel et al., 2014; Hackman & Katz, 2010; Hackman & Morris, 1975; Hildreth & Anderson, 2016; Karau & Kelly, 1992; Levinson, 2016; Stasser, 1999).

Study 4: Lab Experiment

Study 4 provided an opportunity to replicate and extend our results to a new sample of college students from different social class contexts. It also provides an opportunity to test Hypothesis 2b via mediation: that groups from working-class (vs. middle-class) contexts will more frequently engage in effective behaviors when working together, which will improve their performance.

Method

Participants. We computed our sample size a priori with the goal of obtaining a final sample size of approximately 300 participants. We recruited 355 college students from two different elite private universities and obtained complete data from 336 participants. We extended our recruitment to the second university because there were not enough students from working-class contexts at the first university to achieve our required sample size. 14 We excluded attention check failures (n = 3). We also excluded those who were not U.S. citizens (n = 36) because the experiences, behaviors, and cultural models associated with social class can differ across national cultures (e.g., Lamont, 1992; Miyamoto, 2013; Park et al., 2013). Finally, unexpectedly, owing to the face-to-face nature of the working together condition compared with the virtual interaction in Study 2, we discovered effects of race, which led us to exclude the dyads that consisted of both underrepresented racial minorities (n = 22). ¹⁵ As in Studies 1 and 2, we used parental educational attainment as a proxy for social class. We categorized 58% of these students as from working-class contexts (i.e., neither parent had attained a 4-year degree) and 42% as from middle-class contexts (i.e., at least one parent had attained a 4-year degree). We were left with a sample of N = 276 college students ($M_{\text{age}} = 20.16$, $SD_{\text{age}} = 2.00$, 66% female, 0.4% nonbinary, 25% underrepresented minorities). A post hoc sensitivity analysis indicated that the remaining sample size provided us with 80% power to detect a small effect of d = 0.34.

Procedure. Upon arriving to the lab, participants were assigned to the *working individually* or *working together* task condition. Similar to Study 3, participants in the *working together* condition were paired with a social-class-matched partner. To ensure that participants were paired with a social-class-matched partner, we used previous responses to a prescreen survey to recruit participants to come to the lab in sessions of up to four social-class-matched participants (i.e., all students in a given session were either students from working-class *or* middle-class con-

¹⁴ Results are equivalent when including study site location as a covariate; see the online supplemental materials for details.

¹⁵ After collecting initial data, we analyzed the data that had been collected up until a natural stopping point (i.e., the end of the academic term). We discovered a very different pattern of results for dyads comprised of both underrepresented minorities (URMs) compared with other types of dyads. We reasoned that participants in URM–URM dyads may have inferred that the study was about race, more so than other types of dyads that were not composed of both URM members. If these participants did infer that the study was about race, this may have led to stereotype threat effects (Croizet & Claire, 1998; Steele, 1988). Several key results comparing URM–URM dyads to all other types of dyads suggest this possibility (i.e., worse performance and greater stress; see the online supplemental materials). Thus, we excluded those dyads comprised of both URMs, and continued data collection only recruiting non-URM dyads.

texts). ¹⁶ Within each session, participants were assigned to a task condition using the following assignment strategy. When only one individual arrived for a given session, that person was automatically assigned to the *working individually* task condition. When two individuals arrived, they were both assigned to the *working together* task condition. When three individuals arrived, one of the three was randomly assigned to the *working individually* and two of the three were assigned to the *working together* task condition. When four individuals arrived, two were randomly assigned to the *working individually* condition and two were assigned to the *working together* task condition. We utilized this assignment strategy so that we could retain all participants who showed up to the lab, given the very low number of students from working-class contexts attending both universities. ¹⁷

Participants were first brought to individual rooms and given a task description form, which described instructions for the task that they would complete. The task description form either indicated they would perform a problem-solving task individually (working individually task condition) or with a partner (working together task condition). After reading the task description form, participants in the working individually task condition were given the Lost at Sea task to complete individually. In contrast, participants in the working together task condition were brought together with a social-class-matched partner and given the Lost at Sea task to complete together and were video-recorded while completing the task. In both conditions, participants were given 12 min to complete the task, and an experimenter notified participants when there were two minutes remaining.

After completing the Lost at Sea task, all participants then completed the same survey items individually as in Study 2. Participants in the *working together* task condition also completed the partner evaluation measure as in Study 2. After completing the survey individually, participants were debriefed, paid, and thanked for their participation.

Measures. All measures were identical to that of Study 3. We followed the same yoking procedure for performance results as in Study 3 (i.e., averaged the performance of two social-class-matched individuals in the *working individually* condition). We also included the same control variables as in Study 3 in all of our analyses (i.e., how seriously participants took the task, and self-rated familiarity with the task). As in Study 3, both familiarity, r(274) = 0.22, p < .001, and seriousness, r(274) = 0.48, p < .001, were significantly correlated with subjective experience. Neither familiarity, r(274) = 0.08, p = .17, nor seriousness, r(274) = 0.07, p = .28, was significantly correlated with performance. As in Study 3, we include these control variables in all analyses for consistency, but results are largely equivalent when not including these control variables (see the online supplemental materials).

Effective group processes. To explore the hypothesis that groups from working-class (vs. middle-class) contexts would more frequently engage in effective group processes, we coded the behaviors that the dyads engaged in while working together. Drawing on the literature on effective group processes, we developed a coding scheme that would capture a range of behaviors that should produce better team performance on the Lost at Sea task (Engel et al., 2014; Hildreth & Anderson, 2016; Thompson & Thompson, 2008). Two research assistants unaware of the study's hypotheses were trained to code the behaviors of dyads in the *working together* condition (N = 68 videos; the videos of 12 groups were lost

as a result of failure of the video-recording system, thus analyses that involve effective group processes are therefore conducted on the remaining data).

These coders coded for a number of behaviors comprised by effective group processes. They coded the total number of turns taken: the sum of the number of times each dyad member contributed to the task discussion (Engel et al., 2014). They also coded the following behaviors on a scale from 1 = strongly disagree, 7 = strongly agree (all adapted from Hildreth & Anderson, 2016): (a) information sharing ("The dyad shared all of their information with each other"), (b) task focus ("Overall, how focused was the dyad on accomplishing the task, and how much did members appear to be engaged and attentive to the task itself?"), (c) integrativeness ("Overall, how much did group members build upon each other's ideas, and how much did group members integrate different members' ideas into a common solution?"), and (d) positive responsiveness ("How much positive reinforcement was given from one member to another, and how much did group members accept, affirm, and complement each other's ideas?").

They also coded the following behaviors on a scale from 1 =very slightly/none at all, 5 = very much (all adapted from Thompson & Thompson, 2008): (a) elaboration ("To what extent do group members give additional information such as examples, rephrasing, and implications?"), (b) opinion seeking ("To what extent do group members clarify each other's attitudes, values, and feelings?"), and (c) coordination ("To what extent do group members pull together each other's ideas and suggestions?"). After 20% of the videos had been rated, we calculated the reliability of the two coders' ratings for each measure, and found that interrater reliability was high for all dimensions: turn-taking ICC = 0.93, information sharing ICC = 0.73, task focus ICC = 0.79, integrativeness ICC = 0.76, positive responsiveness ICC = 0.88, elaboration ICC = 0.88, opinion-seeking ICC = 0.90, and coordination ICC = 0.80 (Mean ICC = 0.83; Cicchetti, 1994). Coders then discussed and resolved any disagreements, and then separately coded the remaining set of interactions.

Results

Performance. Mirroring the results of Study 3, we obtained a significant Task Condition (working individually vs. together) \times Social Class (working-class vs. middle-class) interaction on task performance, F(1, 270) = 6.90, p = .009, $\eta^2 = .025$ (see Figure 5). Decomposing the interaction, we first compared performance within social class groups. Supporting Hypothesis 1, among participants from working-class contexts, dyads in the working together task condition performed significantly better (M = 58.16,

 $^{^{16}}$ Participants were recruited to the lab based on a prescreen measure of parental educational attainment and also completed a post-task parental educational attainment measure. When comparing these two metrics, we discovered that n=14 participants in the working together condition would be classified as coming from a different social class background when using prescreen vs. post-task measures. Importantly, results are largely unchanged when including or excluding these individuals, and when using their prescreen vs. post-task responses. See the online supplemental materials for details.

¹⁷ Importantly, this assignment strategy did not affect the key contrasts of interest on either of our dependent measures (subjective experience and performance; see the online supplemental materials for details of these analyses).

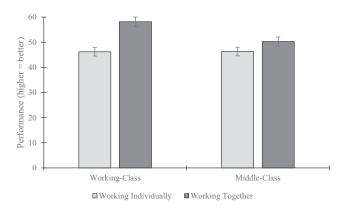


Figure 5. Mean task performance by social class and task condition in Study 4 (error bars represent ± 1 SE).

SE=1.36) than yoked participants in the working individually task condition (M=46.19, SE=1.45), F(1,270)=35.72, p<0.01, $\eta^2=.117$. Among participants from middle-class contexts, dyads in the working together condition performed marginally better (M=50.25, SE=1.68) than yoked participants in the working individually condition (M=46.30, SE=1.61), F(1,270)=2.87, p=.092, $\eta^2=.011$. This difference was not predicted for participants from middle-class contexts. Yet, the results were still generally consistent with our theorizing because the magnitude of the performance difference among working-class participants was significantly greater than the difference among participants from middle-class contexts.

Next, we compared performance across task conditions. In the working individually task condition, yoked participants from working-class contexts (M = 46.19, SE = 1.45) performed just as well as yoked participants from middle-class contexts (M = 46.30, SE = 1.61), F(1, 270) = 0.003, p = .958 (see Figure 5). Importantly, and perhaps surprisingly, in the working together task condition, dyads from working-class contexts performed significantly better (M = 58.16, SE = 1.36) than dyads from middleclass contexts (M = 50.25, SE = 1.68), F(1, 270) = 13.47, p <.001, $\eta^2 = .048$. We reason that this may be because this study involved face-to-face interaction (as opposed to Study 3 which involved computer-mediated interaction). The face-to-face nature of the interaction may have enabled participants from workingclass contexts to actually outperform their middle-class counterparts because physically working together with someone may actually feel more congruent with interdependent models of self (vs. working virtually with someone).

Subjective experience with the task. Similar to the performance results, we obtained a marginally significant Task Condition (working individually vs. together) \times Social Class (working-class vs. middle-class) interaction on subjective experience with task, F(1, 270) = 2.91, p = .089, $\eta^2 = .011$ (see Figure 6). Decomposing the interaction, we first compared subjective experience with the task within social class groups. Among individuals from working-class contexts, those in the working together task condition reported a significantly better experience with the task (M = 0.08, SE = 0.07) compared with those in the working individually task condition (M = -0.13, SE = 0.08), F(1, 270) = 3.87, p = .050, $\eta^2 = .014$. This finding is consistent with our

theorizing and provides further support for Hypothesis 1. In contrast, among individuals from middle-class contexts, those in the working together task condition did not differ in their experience with the task (M=-0.01, SE=0.09) compared with those in the working individually task condition (M=0.06, SE=0.09), F(1,270)=0.29, p=.588. This finding is consistent with our theorizing that working individually versus together would have less of an effect on people from middle-class contexts.

Next, we compared subjective experience across task conditions. In the *working individually* task condition, although in the predicted direction, individuals from working-class contexts did not report a worse experience with the task (M = -0.13, SE = 0.08) than individuals from middle-class contexts (M = 0.06, SE = 0.09), F(1, 270) = 2.56, p = .111, $\eta^2 = .009$. In the *working together* task condition, individuals from working-class contexts did not report having a different experience with the task (M = 0.08, SE = 0.07) compared with individuals from middle-class contexts (M = -0.01, SE = 0.09), F(1, 270) = 0.67, p = .415.

Effective group processes. We next analyzed our coding results to determine whether there were social class differences in dyads' behaviors when they were *working together*. Supporting Hypothesis 2b, when working together on the task, dyads from working-class contexts took significantly more turns per minute than dyads from middle-class contexts, b = 1.96, t(64) = 3.28, p = .002, 95% CI [0.77, 3.16]. In contrast, dyads from working-class contexts did not differ from dyads from middle-class contexts in the other effective group processes that we captured in our coding process: coordination, elaboration, information sharing, integrativeness, opinion seeking, positive responsiveness, or task focus, ps > .15.

Mediation analyses. Given that dyads from working-class (vs. middle-class) contexts took significantly more turns per minute, we explored whether turn-taking might help to statistically explain why working-class (vs. middle-class) dyads performed better in the *working together* condition. To do so, we entered social class as our predictor, performance as our outcome, and turn-taking as our putative mediator. Mediation analyses indicated that turn-taking mediated the observed relationship between social class and performance. Specifically, the analysis yielded a point estimate of 3.59 and a 95% bias-

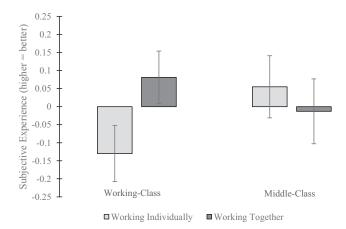


Figure 6. Mean standardized subjective experience by social class and task condition in Study 4 (error bars represent ± 1 SE).

corrected CI of [1.05, 7.84]. This interval did not include zero, suggesting that the indirect effect of social class on performance through turn-taking was significant. This suggests that dyads from working-class (vs. middle-class) contexts took more turns while working together on the task, which helped to improve their task performance (see Figure 7).

Discussion

Study 4 replicated and extended the results from Study 3 to a new sample of college student participants interacting face-to-face in the lab. In particular, we replicated the finding from Study 3 that assessing achievement as people *work together* (vs. *individually*) improved the performance of people from working-class contexts. In contrast to Study 3, in this study, we also found that dyads from middle-class contexts performed marginally better than yoked individuals from middle-class contexts. However, this is consistent with previous research that has found that groups tend to perform better than individuals on tasks that require a similar level of interdependence to the Lost at Sea task, particularly when the groups are face-to-face (vs. computer-mediated, as was the case in Study 3; e.g., Cooke & Kernaghan, 1987; Hill, 1982; Hollingshead, McGrath, & O'Connor, 1993; Straus & McGrath, 1994).

Notably, working together not only benefited people from working-class contexts compared with working individually, but also led working-class groups to perform better than groups of their relatively advantaged middle-class counterparts. This finding suggests that working together may actually confer a performance advantage to people from working-class contexts. Whether working together actually confers a performance advantage to people from working-class contexts may depend on the nature of the interaction: whether it is face-to-face or computer-mediated. Previous research has documented that face-to-face (vs. computermediated) groups can have more natural, synchronous conversations (Hollingshead et al., 1993; Straus & McGrath, 1994), which may have enabled people from working-class contexts to more readily engage in turn-taking, and obtain a performance advantage relative to middle-class groups. Future research should more explicitly test this idea. Compared with Study 3, this study also provided clear evidence that working together (vs. individually) improved the sense of fit of people from working-class contexts. 18

Furthermore, we provided a mediational test of our hypothesized behavioral mechanism: that one reason why groups from working-class contexts perform better is because they more fre-

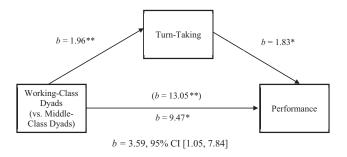


Figure 7. Mediation model showing the effect of social class on task performance in the working together condition, as mediated by turn-taking frequency in Study 4. * p < .05. ** p < .01.

quently engage in effective group processes when working together. By coding a wide range of the fine-grained behaviors that the dyads exhibited when they were working together, we were able to identify the specific types of group processes that differed between working-class and middle-class groups. Specifically, although they did not significantly differ in some group processes, such as integrativeness or information sharing, we found that dyads from working-class (vs. middle-class) contexts took more turns while working on the task. We also found that turn-taking helped to explain their improved performance. Overall, these findings support our theorizing that dyads from working-class contexts more frequently engage in effective group processes, and that the frequency of doing so serves as one pathway to improve their performance.

General Discussion

Challenging the idea that people from working-class contexts have fewer skills linked to academic success than their middleclass counterparts (e.g., lower intelligence, worse problem-solving skills), this research shows that the way in which achievement is assessed contributes to social class differences in fit and performance. Four studies using a diverse range of methods provide robust and largely consistent support for our hypotheses. First, we find that working together (vs. individually) improves the fit and performance of people from working-class contexts. In contrast, we find that working individually (vs. together) affects people from middle-class contexts less. Second, we find evidence that the tendency to engage in effective group processes is one behavioral mechanism that helps to explain when and why working together will benefit people from working-class contexts. In Study 4, we also find evidence that working together may even confer a performance advantage to working-class groups compared with groups of their relatively advantaged middle-class counterparts. Taken together, these results suggest that assessing achievement in a way that is congruent with interdependent models of self can help to more fully realize the potential of people from workingclass contexts.

Theoretical Contributions

The current research has important theoretical implications that contribute to the literature on cultural mismatch theory, social class differences, the social class achievement gap, and the role of diversity in group performance. First, we provide evidence of a novel practice that can foster a cultural mismatch versus match: how achievement is assessed. Previous research supporting cultural mismatch theory has demonstrated that the way in which the college culture is framed can be an important source of a cultural match (i.e., improved fit and performance). Here, we find the first evidence to suggest that working together can also create a cultural match for people from working-class

¹⁸ We tested the robustness of our observed effects across the two experiments by conducting an internal meta-analysis of Studies 3 and 4. The key simple effects were significant across our two key dependent measures: working together (vs. individually) significantly improved the fit and performance of people from working-class contexts (see the online supplemental materials for full results).

contexts, improving their fit and performance. Rather than suggesting that working together is a panacea for people from working-class contexts, we present a more nuanced picture by delineating *when* and *why* working together will benefit people from working-class contexts. We find that working together is only beneficial to the extent that people are working on tasks where they are required to work together to perform well (e.g., in basketball teams, not cross-country running teams). In these situations, people must also frequently engage in effective group processes (e.g., turn-taking) to realize the benefits of working together.

Second, we contribute to the literature on social class differences in psychological tendencies and behavior. Previous work shows that people from working-class contexts are more socially attuned to others (Bjornsdottir & Rule, 2017; Dietze & Knowles, 2016; Kraus & Keltner, 2009), better integrate different perspectives in interpersonal situations (Brienza & Grossmann, 2017), and display greater compassion (Stellar, Manzo, Kraus, & Keltner, 2012) than people from middle-class contexts. This previous research hints at the possibility that people from working-class contexts may be more skilled at working together. However, the studies presented here are the first to provide direct evidence that this is the case.

Third, this research provides new insight into the cultural sources of the social class achievement gap in the United States. Rather than focusing on how people from working-class contexts lack skills and abilities relative to people from middleclass contexts (Bradley & Corwyn, 2002; DeGarmo et al., 1999; Gottfredson, 2004), the current work suggests that institutions often fail to recognize that people from working-class contexts actually have a different set of skills that are not typically captured by individual measures of achievement. Although educators and policymakers often advocate for standardized individual assessments as *objective* (Alvarez, 2001), the current research suggests that these standardized assessments may disadvantage people from working-class contexts. Our research suggests that if achievement were instead assessed in a way that reflects the interdependent models of self that are common in working-class contexts, people from working-class contexts may even have the upper hand.

Finally, we contribute to the literature on diversity in group and team performance. Previous research has investigated how group performance is affected by different forms of compositional diversity, including racial/ethnic, gender, and skills-based (e.g., Joshi, 2014; Paletz, Peng, Erez, & Maslach, 2004; Van Der Vegt & Bunderson, 2005). Our research suggests that the social class composition of groups and teams is another important, yet underexamined, form of diversity. Moreover, our studies suggest the potential benefits of including multiple people from working-class contexts in a group: When groups have a higher number of people from working-class contexts, they more often engage in effective group processes, and ultimately perform better.

Working Together as a Route to Reducing Inequality

The current findings have important implications for interventions aimed at reducing social class inequality. To level the playing field, institutions in independent cultural contexts could

include more assessments of people as they work together (e.g., in grades, performance reviews, or promotion decisions). One way to do this could be to first measure the collective achievement of groups and then assign the same achievement scores to the individuals who worked together, as Toyota does with its employee bonuses. Organizations could also change their performance evaluation metrics to increase the value placed on their employees' ability to work effectively with others. Placing more value on the ability to effectively work together may enable students and employees from working-class backgrounds to feel a greater sense of fit and have a greater chance to reach their full potential in these institutions.

Our results also suggest that the benefits of working together are most likely to emerge in groups that engage in effective group processes. Practically, this finding indicates that simply changing how organizations assess achievement (e.g., including working together) is not a panacea. They also should consider whether all individuals in a group are equipped with the skills to engage in effective group processes. Institutions might consider training people from diverse social class contexts (i.e., people from middle-class contexts who have more independent models of self) to better understand and appreciate how to enact behaviors that constitute effective group processes (e.g., taking turns, coordinating with others). Doing so might help ensure that working together benefits all members of a group.

Limitations and Future Directions

For the first time, this research provides evidence that working together (vs. individually) improves the fit and performance of people from working-class contexts. Nevertheless, this research leaves open several promising avenues for future research. First, to reveal that the benefits of working together are specific to people from working-class contexts, we primarily used people from middle-class contexts as a reference group. Based on previous cultural mismatch research, we theorized that people from middle-class contexts would be less affected by a cultural match versus mismatch. Overall, our results supported this theorizing, though we did find some support for the idea that working individually (vs. together) led people from middle-class contexts to have better experiences (in Studies 2-4). Taken together, our results suggest that encountering a single measure of achievement that does not match with their independent models of self, as was the case in the experiments, seems to have less of an impact on the experience and performance of people from middle-class contexts (see Stephens, Fryberg, et al., 2012 for similar results and theorizing). However, future research should investigate the conditions under which working individually (vs. together) might more systematically benefit or disadvantage people from middle-class contexts.

Second, in these studies our primary goal was to better understand how working together versus individually could impact people from working-class contexts. Future work should consider how these effects might differ based on other intersectional identities, such as race or ethnicity. Importantly, in three of our studies, we included participants from a diverse range of racial or ethnic backgrounds, used race as a covariate, and found that doing so did not alter the general pattern of our

results. However, in Study 4, a face-to-face lab experiment, we did find that dyads comprised of two underrepresented minority members, regardless of their social class, performed less well and experienced greater stress, consistent with work on stereotype threat (Croizet & Claire, 1998; Steele, 1988). We only observed this type of effect in the in-person lab study when two underrepresented minority members were working together on a performance task; this suggests that when negative stereotypes about race and performance are particularly salient, it may dampen the benefits of working together. We were not able to directly test this in our studies. In Studies 1, 3, and 4, we were not adequately powered to test interactions with race. In Study 2, although we did have adequate power, we had already saturated our regression model with a three-way interaction. Future research should investigate the role of race and other intersectional identities (e.g., gender) to better understand whether and how these identities interact with social class to shape people's experiences with different ways of measuring achievement.

Finally, across the studies presented here, we examined both when and why working together benefits people from working-class contexts and tested our effects across various measures of achievement (i.e., academic course performance, sports performance, and a problem-solving task). Future research could extend our results to different types of tasks that require different group processes to be effective. Doing so would illuminate whether people from working-class contexts also engage in other effective group processes—beyond turn-taking—that might boost performance. Similarly, future work could also investigate whether training middle-class groups to work together effectively might lead these groups to perform just as well as working-class groups. This would provide further evidence that the benefits of working together hinge on engaging in effective group processes.

Conclusion

Research on social class inequality in the United States has documented that people from working-class contexts have fewer skills linked to academic success than their middle-class counterparts. However, this research tends to assess people as they work individually, which does not match the interdependent models of self that are prevalent in U.S. working-class contexts. In this research, we show that the way in which we assess achievement is not class-neutral. In fact, assessing people's achievement as they work together better matches with the interdependent models of self of people from working-class contexts, and leads them to feel greater fit and perform better. Our findings suggest that assessing achievement as people work together may be one effective way to more fully realize the potential of people from working-class contexts.

References

Adler, N. E., Epel, E. S., Castellazzo, G., & Ickovics, J. R. (2000).
Relationship of subjective and objective social status with psychological and physiological functioning: Preliminary data in healthy white women. *Health Psychology*, 19, 586–592. http://dx.doi.org/10.1037/0278-6133.19.6.586

- Allen, R. S., Takeda, M. B., White, C. S., & Helms, M. M. (2004). Rewards and organizational performance in Japan and the United States: A comparison. *Compensation and Benefits Review*, 36, 7–14. http://dx.doi.org/10.1177/0886368703261401
- Alvarez, L. (2001, May 24). House votes for new testing to hold schools accountable. *The New York Times*, p. A1.
- Aron, A., Aron, E. N., & Smollan, D. (1992). Inclusion of Other in the Self Scale and the structure of interpersonal closeness. *Journal of Personality* and Social Psychology, 63, 596–612. http://dx.doi.org/10.1037/0022-3514.63.4.596
- Bantel, K. A., & Jackson, S. E. (1989). Top management and innovations in banking: Does the composition of the top team make a difference? *Strategic Management Journal*, 10, 107–124. http://dx.doi.org/10.1002/ smj.4250100709
- Benet-Martínez, V., & Haritatos, J. (2005). Bicultural identity integration (BII): Components and psychosocial antecedents. *Journal of Personality*, 73, 1015–1049. http://dx.doi.org/10.1111/j.1467-6494.2005.00337.x
- Bjornsdottir, R. T., & Rule, N. O. (2017). The visibility of social class from facial cues. *Journal of Personality and Social Psychology*, 113, 530– 546. http://dx.doi.org/10.1037/pspa0000091
- Borenstein, M., Hedges, L. V., Higgins, J. P., & Rothstein, H. R. (2011). Introduction to meta-analysis. Hoboken, NJ: Wiley.
- Boykin, A. W., Lilja, A. J., & Tyler, K. M. (2004). The influence of communal vs. individual learning context on the academic performance in social studies of grade 4–5 African-Americans. *Learning Environments Research*, 7, 227–244. http://dx.doi.org/10.1007/s10984-004-3294-7
- Bradley, R. H., & Corwyn, R. F. (2002). Socioeconomic status and child development. *Annual Review of Psychology*, 53, 371–399. http://dx.doi.org/10.1146/annurev.psych.53.100901.135233
- Brienza, J. P., & Grossmann, I. (2017). Social class and wise reasoning about interpersonal conflicts across regions, persons and situations. *Proceedings of the Royal Society B*, 284, 20171870. http://dx.doi.org/ 10.1098/rspb.2017.1870
- Brooks, A. W., & Schweitzer, M. E. (2011). Can Nervous Nelly negotiate? How anxiety causes negotiators to make low first offers, exit early, and earn less profit. *Organizational Behavior and Human Decision Pro*cesses, 115, 43–54. http://dx.doi.org/10.1016/j.obhdp.2011.01.008
- Calarco, J. M. (2014). Coached for the classroom: Parents' cultural transmission and children's reproduction of educational inequalities. *American Sociological Review*, 79, 1015–1037. http://dx.doi.org/10.1177/0003122414546931
- Cammarota, J. (2011). From hopelessness to hope: Social justice pedagogy in urban education and youth development. *Urban Education*, 46, 828– 844. http://dx.doi.org/10.1177/0042085911399931
- Carey, R. M., & Markus, H. R. (2020). The ties that bind: U.S. workingclass contexts promote loyalty in relationships. Manuscript submitted for publication.
- Cave, P. (2004). "Bukatsudô": The educational role of Japanese school clubs. *Journal of Japanese Studies*, 30, 383–415. http://dx.doi.org/10 .1353/jjs.2004.0041
- Chavajay, P., & Rogoff, B. (2002). Schooling and traditional collaborative social organization of problem solving by Mayan mothers and children. *Developmental Psychology*, 38, 55–66. http://dx.doi.org/10.1037/0012-1649.38.1.55
- Cheema, J. R. (2014). A review of missing data handling methods in education research. Review of Educational Research, 84, 487–508. http://dx.doi.org/10.3102/0034654314532697
- Cicchetti, D. V. (1994). Guidelines, criteria, and rules of thumb for evaluating normed and standardized assessment instruments in psychology. Psychological Assessment, 6, 284–290.
- Cooper, C. R., & Denner, J. (1998). Theories linking culture and psychology: Universal and community-specific processes. Annual Review of

- Psychology, 49, 559-584. http://dx.doi.org/10.1146/annurev.psych.49.1 .559
- Cooke, R. A., & Kernaghan, J. A. (1987). Estimating the difference between group versus individual performance on problem-solving tasks. *Group & Organization Studies*, 12, 319–342.
- Côté, S. (2011). How social class shapes thoughts and actions in organizations. Research in Organizational Behavior, 31, 43–71. http://dx.doi.org/10.1016/j.riob.2011.09.004
- Covarrubias, R., Gallimore, R., & Okagaki, L. (2018). "I know that I should be here": Lessons learned from the first-year performance of borderline university applicants. *Journal of College Student Retention*, 20, 92–115. http://dx.doi.org/10.1177/1521025116651635
- Covarrubias, R., Valle, I., Laiduc, G., & Azmitia, M. (2018). "You never become fully independent": Family roles and independence in firstgeneration college students. *Journal of Adolescent Research*, 34, 381– 410.
- Croizet, J. C., & Claire, T. (1998). Extending the concept of stereotype threat to social class: The intellectual underperformance of students from low socioeconomic backgrounds. *Personality and Social Psychology Bulletin*, 24, 588–594. http://dx.doi.org/10.1177/0146167298246003
- Cross, S. E., & Madson, L. (1997). Models of the self: Self-construals and gender. *Psychological Bulletin*, 122, 5–37. http://dx.doi.org/10.1037/ 0033-2909.122.1.5
- Davis, D. (1982). Determinants of responsiveness in dyadic interaction. In W. Ickes & E. Knowles (Eds.), *Personality, roles, and social behavior* (pp. 85–139). New York, NY: Springer-Verlag. http://dx.doi.org/10 .1007/978-1-4613-9469-3_4
- DeGarmo, D. S., Forgatch, M. S., & Martinez, C. R. J., Jr. (1999).
 Parenting of divorced mothers as a link between social status and boys' academic outcomes: Unpacking the effects of socioeconomic status.
 Child Development, 70, 1231–1245. http://dx.doi.org/10.1111/1467-8624.00089
- DeNisi, A. S., & Pritchard, R. D. (2006). Performance appraisal, performance management and improving individual performance: A motivational framework. *Management and Organization Review*, 2, 253–277. http://dx.doi.org/10.1111/j.1740-8784.2006.00042.x
- Dietze, P., & Knowles, E. D. (2016). Social class and the motivational relevance of other human beings: Evidence from visual attention. *Psychological Science*, *27*, 1517–1527. http://dx.doi.org/10.1177/0956797616667721
- Dubois, D., Rucker, D. D., & Galinsky, A. D. (2015). Social class, power, and selfishness: When and why upper and lower class individuals behave unethically. *Journal of Personality and Social Psychology*, 108, 436–449. http://dx.doi.org/10.1037/pspi0000008
- Duckworth, A. L., Grant, H., Loew, B., Oettingen, G., & Gollwitzer, P. M. (2011). Self-regulation strategies improve self-discipline in adolescents: Benefits of mental contrasting and implementation intentions. *Educational Psychology*, 31, 17–26. http://dx.doi.org/10.1080/01443410.2010 .506003
- Engel, D., Woolley, A. W., Jing, L. X., Chabris, C. F., & Malone, T. W. (2014). Reading the Mind in the Eyes or reading between the lines? Theory of Mind predicts collective intelligence equally well online and face-to-face. *PLoS ONE*, 9, e115212. http://dx.doi.org/10.1371/journal.pone.0115212
- Esser, J. K. (1998). Alive and well after 25 years: A review of groupthink research. Organizational Behavior and Human Decision Processes, 73, 116–141. http://dx.doi.org/10.1006/obhd.1998.2758
- Fryberg, S. A., Covarrubias, R., & Burack, J. A. (2013). Cultural models of education and academic performance for Native American and European American students. *School Psychology International*, 34, 439– 452. http://dx.doi.org/10.1177/0143034312446892
- Fryberg, S. A., & Markus, H. R. (2007). Cultural models of education in American Indian, Asian American and European American contexts.

- Social Psychology of Education, 10, 213–246. http://dx.doi.org/10.1007/s11218-007-9017-z
- Fryberg, S. A., Troop-Gordon, W., D'Arrisso, A., Flores, H., Ponizovskiy, V., Ranney, J. D., . . . Burack, J. A. (2013). Cultural mismatch and the education of Aboriginal youths: The interplay of cultural identities and teacher ratings. *Developmental Psychology*, 49, 72–79. http://dx.doi.org/10.1037/a0029056
- Frymier, A. B., Shulman, G. M., & Houser, M. (1996). The development of a learner empowerment measure. *Communication Education*, 45, 181–199. http://dx.doi.org/10.1080/03634529609379048
- Galanter, M., & Palay, T. (1991). Tournament of Lawyers: The Transformation of the Big Law Firm. Chicago, IL: The University of Chicago Press
- Garcia, S. M., & Tor, A. (2007). Rankings, standards, and competition: Task vs. scale comparisons. *Organizational Behavior and Human Decision Processes*, 102, 95–108. http://dx.doi.org/10.1016/j.obhdp.2006.10.004
- Goh, J. X., Hall, J. A., & Rosenthal, R. (2016). Mini meta-analysis of your own studies: Some arguments on why and a primer on how. Social and Personality Psychology Compass, 10, 535–549. http://dx.doi.org/10 .1111/spc3.12267
- Goodman, P. S., & Leyden, D. P. (1991). Familiarity and group productivity. *Journal of Applied Psychology*, 76, 578–586. http://dx.doi.org/10.1037/0021-9010.76.4.578
- Gottfredson, L. S. (2004). Intelligence: Is it the epidemiologists' elusive "fundamental cause" of social class inequalities in health? *Journal of Personality and Social Psychology*, 86, 174–199. http://dx.doi.org/10.1037/0022-3514.86.1.174
- Goudeau, S., & Croizet, J.-C. (2017). Hidden advantages and disadvantages of social class: How classroom settings reproduce social inequality by staging unfair comparison. *Psychological Science*, 28, 162–170. http://dx.doi.org/10.1177/0956797616676600
- Gould, J. E. (2001). Control in experiments—Additional techniques and principles. In Concise handbook of experimental methods for the behavioral and biological sciences. Boca Raton, FL: CRC Press. http://dx.doi .org/10.1201/9781420040869
- Greenfield, P. (1997). You can't take it with you: Why ability assessments don't cross cultures. *American Psychologist*, *52*, 1115–1124. http://dx.doi.org/10.1037/0003-066X.52.10.1115
- Grossmann, I., & Varnum, M. E. (2011). Social class, culture, and cognition. Social Psychological & Personality Science, 2, 81–89. http://dx.doi.org/10.1177/1948550610377119
- Groysberg, B. (2010). Chasing stars: The myth of talent and the portability of performance. Princeton, NJ: Princeton University Press. http://dx.doi .org/10.1515/9781400834389
- Gutiérrez, R. (2008). A "gap-gazing" fetish in mathematics education? Problematizing research on the achievement gap. *Journal for Research in Mathematics Education*, 33, 357–364.
- Hackman, J. R., & Katz, N. (2010). Group behavior and performance. Hoboken, NJ: Wiley. http://dx.doi.org/10.1002/9780470561119 .socpsy002032
- Hackman, J. R., & Morris, C. G. (1975). Group tasks, group interaction process, and group performance effectiveness: A review and proposed integration. Advances in Experimental Social Psychology, 8, 45–99. http://dx.doi.org/10.1016/S0065-2601(08)60248-8
- Hall, C. C., Zhao, J., & Shafir, E. (2014). Self-affirmation among the poor: Cognitive and behavioral implications. *Psychological Science*, 25, 619–625. http://dx.doi.org/10.1177/0956797613510949
- Hildreth, J. A. D., & Anderson, C. (2016). Failure at the top: How power undermines collaborative performance. *Journal of Personality and Social Psychology*, 110, 261–286. http://dx.doi.org/10.1037/pspi0000045
- Hill, G. W. (1982). Group versus individual performance: Are N + 1 heads better than one? *Psychological Bulletin*, 91, 517–539. http://dx.doi.org/ 10.1037/0033-2909.91.3.517

- Hollingshead, A. B., McGrath, J. E., & O'Connor, K. M. (1993). Group task performance and communication technology: A longitudinal study of computer-mediated versus face-to-face work groups. *Small Group Research*, 24, 307–333. http://dx.doi.org/10.1177/1046496493243003
- Holloway, S. D. (1988). Concepts of ability and effort in Japan and the United States. Review of Educational Research, 58, 327–345. http://dx .doi.org/10.3102/00346543058003327
- Huang, K., Yeomans, M., Brooks, A. W., Minson, J., & Gino, F. (2017).
 It doesn't hurt to ask: Question-asking increases liking. *Journal of Personality and Social Psychology*, 113, 430–452. http://dx.doi.org/10.1037/pspi0000097
- Jack, A. A. (2016). (No) harm in asking: Class, acquired cultural capital, and academic engagement at an elite university. *Sociology of Education*, 89, 1–19. http://dx.doi.org/10.1177/0038040715614913
- Johnson, S. E., Richeson, J. A., & Finkel, E. J. (2011). Middle class and marginal? Socioeconomic status, stigma, and self-regulation at an elite university. *Journal of Personality and Social Psychology*, 100, 838– 852. http://dx.doi.org/10.1037/a0021956
- Joshi, A. (2014). By whom and when is women's expertise recognized? The interactive effects of gender and education in science and engineering teams. Administrative Science Quarterly, 59, 202–239. http://dx.doi.org/10.1177/0001839214528331
- Kappes, A., Oettingen, G., & Pak, H. (2012). Mental contrasting and the self-regulation of responding to negative feedback. *Personality and Social Psychology Bulletin*, 38, 845–857. http://dx.doi.org/10.1177/ 0146167212446833
- Karau, S. J., & Kelly, J. R. (1992). The effects of time scarcity and time abundance on group performance quality and interaction process. *Jour*nal of Experimental Social Psychology, 28, 542–571. http://dx.doi.org/ 10.1016/0022-1031(92)90045-1.
- Kim, H. S. (2002). We talk, therefore we think? A cultural analysis of the effect of talking on thinking. *Journal of Personality and Social Psychol*ogy, 83, 828–842. http://dx.doi.org/10.1037/0022-3514.83.4.828
- Kohn, M. L., & Schooler, C. (1983). Work and personality: An inquiry into the impact of social stratification. Norwood, NJ: Ablex.
- Kraus, M. W., & Keltner, D. (2009). Signs of socioeconomic status: A thin-slicing approach. *Psychological Science*, 20, 99–106. http://dx.doi .org/10.1111/j.1467-9280.2008.02251.x
- Lam, S. S., & Schaubroeck, J. (1999). Total quality management and performance appraisal: An experimental study of process versus results and group versus individual approaches. *Journal of Organizational Behavior*, 20, 445–457. http://dx.doi.org/10.1002/(SICI)1099-1379(199907)20:4<445::AID-JOB938>3.0.CO;2-J
- Lamont, M. (1992). Money, morals, and manners: The culture of the French and the American upper-middle class. Chicago, IL: University of Chicago Press. http://dx.doi.org/10.7208/chicago/9780226922591.001 .0001
- Laughlin, P. R., & McGlynn, R. P. (1986). Collective induction: Mutual group and individual influence by exchange of hypotheses and evidence. *Journal of Experimental Social Psychology*, 22, 567–589. http://dx.doi.org/10.1016/0022-1031(86)90051-X
- Law, B., & Hall, C. (2009). Self-efficacy questionnaire [Database record]. Retrieved from PsycTESTS. http://dx.doi.org/10.1037/t20662-000
- Levine, J. M., & Moreland, R. L. (2012). A history of small group research: John M. Levine and Richard L. Moreland. *Handbook of the history of social psychology* (pp. 382–404). Psychology Press.
- Levinson, S. C. (2016). Turn-taking in human communication: Origins and implications for language processing. *Trends in Cognitive Sciences*, *20*, 6–14. http://dx.doi.org/10.1016/j.tics.2015.10.010
- Lewis, C. C. (1995). Educating hearts and minds: Reflections on Japanese preschool and elementary education. New York, NY: Cambridge University Press.

- Li, J. (2003). U.S. and Chinese cultural beliefs about learning. *Journal of Educational Psychology*, 95, 258–267. http://dx.doi.org/10.1037/0022-0663.95.2.258
- Li, J. (2005). Mind or virtue: Western and Chinese beliefs about learning. Current Directions in Psychological Science, 14, 190–194. http://dx.doi.org/10.1111/j.0963-7214.2005.00362.x
- Li, J., & Wang, Q. (2004). Perceptions of achievement and achieving peers in U.S. and Chinese kindergartners. *Social Development*, 13, 413–436. http://dx.doi.org/10.1111/j.1467-9507.2004.00275.x
- Liker, J. K., & Morgan, J. M. (2006). The Toyota way in services: The case of lean product development. *The Academy of Management Perspec*tives, 20, 5–20. http://dx.doi.org/10.5465/amp.2006.20591002
- Littlepage, G., Robison, W., & Reddington, K. (1997). Effects of task experience and group experience on group performance, member ability, and recognition of expertise. *Organizational Behavior and Human Decision Processes*, 69, 133–147. http://dx.doi.org/10.1006/obhd.1997 2677
- Mackintosh, N. (2011). IQ and human intelligence (2nd ed.). Oxford, UK: Oxford University Press.
- Markus, H., & Conner, A. (2013). Clash!: 8 cultural conflicts that make us who we are. New York, NY: Penguin Group.
- Markus, H. R., & Kitayama, S. (2010). Cultures and selves: A cycle of mutual constitution. *Perspectives on Psychological Science*, 5, 420– 430. http://dx.doi.org/10.1177/1745691610375557
- Markus, H. R., Ryff, C. D., Curhan, K. B., & Palmersheim, K. A. (2004). In their own words: Well-being at midlife among high-school educated and college-educated adults. In O. G. Brim, C. D. Ryff, & R. C. Kessler (Eds.), How healthy are we? A national study of well-being at midlife (pp. 273–319). Chicago, IL: University of Chicago Press.
- McGrath, J. E. (1984). Groups: Interaction and performance (Vol. 14). Englewood Cliffs, NJ: Prentice Hall.
- Miyamoto, Y. (2013). Culture and analytic versus holistic cognition: Toward multilevel analyses of cultural influences. Advances in Experimental Social Psychology, 47, 131–188. http://dx.doi.org/10.1016/B978-0-12-407236-7.00003-6
- Mosteller, F., & Bush, R. R. (1954). Selected quantitative techniques. In G. Lindzey (Ed.), *Handbook of social psychology* (Vol. 1, pp. 289–334). Cambridge, MA: Addison Wesley.
- Nemiroff, P. M., & Pasmore, W. A. (2001). Lost at sea: A consensusseeking task. *The Pfeiffer book of successful team-building tools: Best of* the annuals (pp. 165–172). An Francisco, CA: Pfeiffer.
- Ostrove, J. M., & Long, S. M. (2007). Social class and belonging: Implications for college adjustment. *The Review of Higher Education*, *30*, 363–389. http://dx.doi.org/10.1353/rhe.2007.0028
- Paletz, S. B., Peng, K., Erez, M., & Maslach, C. (2004). Ethnic composition and its differential impact on group processes in diverse teams. *Small Group Research*, 35, 128–157. http://dx.doi.org/10.1177/1046496403258793
- Park, J., Kitayama, S., Markus, H. R., Coe, C. L., Miyamoto, Y., Karasawa, M., . . . Ryff, C. D. (2013). Social status and anger expression: The cultural moderation hypothesis. *Emotion*, 13, 1122–1131. http://dx.doi.org/10.1037/a0034273
- Pascarella, E. T., Pierson, C., Wolniak, G., & Terenzini, P. T. (2004). First-generation college students: Additional evidence on college experiences and outcomes. *The Journal of Higher Education*, 75, 249–284. http://dx.doi.org/10.1080/00221546.2004.11772256
- Paskus, T. (2006). Growth, opportunity, aspirations and learning of students in college. Ann Arbor, MI: Inter-University Consortium for Political and Social Research, 2014-10-29. http://dx.doi.org/10.3886/ICPSR35031.v1
- Perlow, L., & Weeks, J. (2002). Who's helping whom? Layers of culture and workplace behavior. *Journal of Organizational Behavior*, 23, 345– 361. http://dx.doi.org/10.1002/job.150

- Phillips, L. T., Stephens, N. M., Townsend, S. S. M., & Goudeau, S. (2020). Access is not enough: Cultural mismatch persists to limit first-generation students' opportunities for achievement throughout college. *Journal of Personality and Social Psychology*. Advance online publication. http://dx.doi.org/10.1037/pspi0000234
- Piff, P. K., Kraus, M. W., Côté, S., Cheng, B. H., & Keltner, D. (2010). Having less, giving more: The influence of social class on prosocial behavior. *Journal of Personality and Social Psychology*, 99, 771–784. http://dx.doi.org/10.1037/a0020092
- Pintrich, P. R., & De Groot, E. V. (1990). Motivational and self-regulated learning components of classroom academic performance. *Journal of Educational Psychology*, 82, 33–40.
- Plaut, V. C., & Markus, H. R. (2005). The "inside" story: A cultural-historical analysis of how to be smart and motivated, American style. In C. Dweck & A. Elliot (Eds.), *Handbook of competence and motivation* (pp. 457–487). New York, NY: Guilford Press.
- Preacher, K. J., Curran, P. J., & Bauer, D. J. (2006). Computational tools for probing interaction effects in multiple linear regression, multilevel modeling, and latent curve analysis. *Journal of Educational and Behavioral Statistics*, 31, 437–448. http://dx.doi.org/10 .3102/10769986031004437
- Redford, J., & Hoyer, K. M. (2017). First-generation and continuinggeneration college students: A comparison of high school and postsecondary experiences. Stats in Brief. NCES 2018–009. National Center for Education Statistics.
- Ridgeway, C. L., & Fisk, S. R. (2012). Class rules, status dynamics, and "gateway" interactions. In S. T. Fiske & H. R. Markus (Eds.), Facing social class: How societal rank influences interaction (pp. 131–151). New York, NY: Russell Sage Foundation.
- Rivera, L. A. (2016). Pedigree: How elite students get elite jobs. Princeton, NJ: Princeton University Press.
- Rosenthal, R., & Rosnow, R. (1991). Essentials of behavioural research. *Methods and data analysis*. New York, NY: McGraw-Hill.
- Ryff, L., Singer, B. H., & Palmersheim, K. A. (2004). Social inequalities in health and well-being: The role of relational and religious protective factors. In O. G. Brim, C. D. Ryff, & R. C. Kessler (Eds.), *How healthy are we? A national study of well-being at midlife* (pp. 90–123). Chicago, IL: University of Chicago Press.
- Sanchez-Burks, J. (2005). Protestant relational ideology: The cognitive underpinnings and organizational implications of an American anomaly. *Research in Organizational Behavior*, 26, 265–305. http://dx.doi.org/10 .1016/S0191-3085(04)26007-5
- Shook, J. (2010). How to change a culture: Lessons from NUMMI. MIT Sloan Management Review, 51, 63–68.
- Singelis, T. M. (1994). The measurement of independent and interdependent self-construals. *Personality and Social Psychology Bulletin*, 20, 580–591. http://dx.doi.org/10.1177/0146167294205014
- Snibbe, A. C., & Markus, H. R. (2005). You can't always get what you want: Educational attainment, agency, and choice. *Journal of Personal*ity and Social Psychology, 88, 703–720. http://dx.doi.org/10.1037/0022-3514.88.4.703
- Spencer, S. J., Zanna, M. P., & Fong, G. T. (2005). Establishing a causal chain: Why experiments are often more effective than mediational analyses in examining psychological processes. *Journal of Personality* and Social Psychology, 89, 845–851. http://dx.doi.org/10.1037/0022-3514 89 6 845
- Spiller, S. A., Fitzsimons, G. J., Lynch, J. G., Jr., & McClelland, G. H. (2013). Spotlights, floodlights, and the magic number zero: Simple effects tests in moderated regression. *JMR*, *Journal of Marketing Research*, 50, 277–288. http://dx.doi.org/10.1509/jmr.12.0420
- Stasser, G. (1999). The uncertain role of unshared information in collective choice. In J. M. Levine, L. L. Thompson, & D. M. Messick (Eds.), Shared cognition in organizations: The management of knowl-

- edge (pp. 49–69). Mahwah, NJ: Erlbaum. http://dx.doi.org/10.4324/9781410603227-3
- Steele, C. M. (1988). The psychology of self-affirmation: Sustaining the integrity of the self. Advances in Experimental Social Psychology, 21, 261–302. http://dx.doi.org/10.1016/S0065-2601(08)60229-4
- Stellar, J. E., Manzo, V. M., Kraus, M. W., & Keltner, D. (2012). Class and compassion: Socioeconomic factors predict responses to suffering. *Emotion*, 12, 449–459. http://dx.doi.org/10.1037/a0026508
- Stephens, N. M., Brannon, T. N., Markus, H. R., & Nelson, J. E. (2015). Feeling at home in college: Fortifying school-relevant selves to reduce social class disparities in higher education. *Social Issues and Policy Review*, 9, 1–24. http://dx.doi.org/10.1111/sipr.12008
- Stephens, N. M., Fryberg, S. A., Markus, H. R., Johnson, C. S., & Covarrubias, R. (2012). Unseen disadvantage: How American universities' focus on independence undermines the academic performance of first-generation college students. *Journal of Personality and Social Psychology*, 102, 1178–1197. http://dx.doi.org/10.1037/a0027143
- Stephens, N. M., Hamedani, M. G., & Destin, M. (2014). Closing the social-class achievement gap: A difference-education intervention improves first-generation students' academic performance and all students' college transition. *Psychological Science*, 25, 943–953. http://dx.doi.org/ 10.1177/0956797613518349
- Stephens, N. M., Hamedani, M. G., Markus, H. R., Bergsieker, H. B., & Eloul, L. (2009). Why did they "choose" to stay? Perspectives of Hurricane Katrina observers and survivors. *Psychological Science*, *20*, 878–886. http://dx.doi.org/10.1111/j.1467-9280.2009.02386.x
- Stephens, N. M., Markus, H. R., & Phillips, L. T. (2014). Social class culture cycles: How three gateway contexts shape selves and fuel inequality. *Annual Review of Psychology*, 65, 611–634. http://dx.doi.org/ 10.1146/annurev-psych-010213-115143
- Stephens, N. M., Markus, H. R., & Townsend, S. S. M. (2007). Choice as an act of meaning: The case of social class. *Journal of Personality and Social Psychology*, 93, 814–830. http://dx.doi.org/10.1037/0022-3514 93 5 814
- Stephens, N. M., Townsend, S. S. M., & Dittmann, A. G. (2019). Social class disparities in higher education and professional workplaces: The role of cultural mismatch. *Current Directions in Psychological Science*, 28, 67–73. http://dx.doi.org/10.1177/0963721418806506
- Stephens, N. M., Townsend, S. S. M., Markus, H. R., & Phillips, L. T. (2012). A cultural mismatch: Independent cultural norms produce greater increases in cortisol and more negative emotions among first-generation college students. *Journal of Experimental Social Psychology*, 48, 1389–1393. http://dx.doi.org/10.1016/j.jesp.2012.07.008
- Straus, S. G. (1999). Testing a typology of tasks: An empirical validation of McGrath's (1984). group task circumplex. *Small Group Research*, *30*, 166–187. http://dx.doi.org/10.1177/104649649903000202
- Straus, S. G., & McGrath, J. E. (1994). Does the medium matter? The interaction of task type and technology on group performance and member reactions. *Journal of Applied Psychology*, 79, 87–97. http://dx .doi.org/10.1037/0021-9010.79.1.87
- Thompson, L. L., & Thompson, M. (2008). *Making the team: A guide for managers*. New York, NY: Pearson.
- Tobin, J. J., Wu, D. Y. H., & Davidson, D. H. (1991). Preschool in three cultures: Japan, China, and the United States, 1989. Binghamton, NY: Yale University Press.
- Turner, E. A., Chandler, M., & Heffer, R. W. (2009). The influence of parenting styles, achievement motivation, and self-efficacy on academic performance in college students. *Journal of College Student Develop*ment, 50, 337–346. http://dx.doi.org/10.1353/csd.0.0073
- Tyler, K. M., Boykin, A. W., & Walton, T. R. (2006). Cultural considerations in teachers' perceptions of student classroom behavior and achievement. *Teaching and Teacher Education*, 22, 998–1005. http://dx.doi.org/10.1016/j.tate.2006.04.017

This document is copyrighted by the American Psychological Association or one of its allied publishers. This article is intended solely for the personal use of the individual user and is not to be disseminated broadly.

- Van Der Vegt, G. S., & Bunderson, J. S. (2005). Learning and performance in multidisciplinary teams: The importance of collective team identification. *Academy of Management Journal*, 48, 532–547. http://dx.doi.org/10.5465/amj.2005.17407918
- van Knippenberg, D., De Dreu, C. K., & Homan, A. C. (2004). Work group diversity and group performance: An integrative model and research agenda. *Journal of Applied Psychology*, 89, 1008–1022. http://dx.doi.org/10.1037/0021-9010.89.6.1008
- van Knippenberg, D., & Schippers, M. C. (2007). Work group diversity. Annual Review of Psychology, 58, 515–541. http://dx.doi.org/10.1146/annurev.psych.58.110405.085546

Received July 30, 2019
Revision received March 10, 2020
Accepted March 20, 2020